

PEUGEOT e-TRAVELLER RANGE

PRICES, EQUIPMENT AND TECHNICAL SPECIFICATIONS

Effective 5th January 2023

Model Year - 2023





Available in 2 lengths, Standard and Long, PEUGEOT e-Traveller can carry up to 9 people.

Featuring a wealth of practical solutions the PEUGEOT e-Traveller is the ultimate multi-purpose vehicle, ready to take on whatever life can throw at it.

PEUGEOT e-Traveller models come with the following equipment as standard:

Safety and Security

- ABS with Electronic Brakeforce Distribution (EBD)
- Airbags
 - Driver and front passenger airbags
 - Driver and front passenger side airbags (head and thorax)
- Alarm system: Thatcham compatible (volumetric alarm system), dead locking for passenger and rear area (incl. sliding doors)
- Automatic door locking when moving off
- Cruise control and speed limiter
- DAA1 (Driver attention alert system)
- Electric child locking functionality on rear doors
- Emergency fuel cut off (in event of collision)
- Exterior temperature indicator with ice warning
- Front optimised safety headrests and rear retractable headrests (x3), heightadjustable.
- Front three-point retractable seatbelts
- Front ventilated disc brakes, rear disc brakes
- Gear Shift Indicator
- Headlights left on / door open audible warning
- Hill start assist function
- Isofix child seat fittings (x3 sets including top tether) for rear seats
- Rear three-point retractable seatbelts (x3)
- Seatbelt not fastened or unfastened audible and visual alert for front seats
- Tyre pressure sensors (indirect)
- AVAS: Acoustic Vehicle Alerting System. Generates a sound when travelling at low speed, audible outside the vehicle for pedestrian safety

Interior Features

- Dashboard: chrome airvent surround trim
- Dashboard: lower glovebox, open without lid
- Dashboard: upper glovebox, with lid and illumination
- Decorative inlays to dashboard, door and side panels
- Door pockets: front, (including storage for 1.5L bottles)
- Door pockets: rear, (including storage for 500ml bottles)
- Fixing rings (x4) in load area (Standard versions)
- Fixing rings (x6) in load area (Long versions)
- Gear lever automatic with rotary 'drive mode selector'
- Gear lever manual with black gearknob and leather effect gaiter trim (6 speed gearbox)
- Plastic coated steering wheel with multifunction controls on steering column
- Roof lining light grey
- Satin chrome finish to front interior door handles
- Seating:
 - Driver and front passenger seat adjustable armrest
 - Driver and front passenger seat mechanical longitudinal adjustment
 - Driver and front passenger seat mechanical back rest angle adjustment
 - Driver seat mechanical height adjustment
 - Driver seat mechanical lumbar adjustment

Comfort and Convenience

- Cup-holders (x2, dashboard mounted)
- Cup-holders (x2, located in row 3 side panels)
- Electric and heated door mirrors
- Electric power steering with reach and rake-adjustable steering column
- Front interior light with reading spotlights (x2)
- Grab handles, driver and passenger side, retractable with damping
- Heated rear windscreen with rear wash wipe
- Illuminated boot area
- Illuminated vanity mirrors
- Mechanical handbrake
- Multifunction trip computer
- One-touch electric front windows with pinch protection
- Parking sensors or parking camera
- Electric and heated door mirrors with temperature probe Electrically foldable
- Reading spotlights (x2 \times 3), in rear
- Rear side windows: dark tinted (30% light transmission) fixed position row 2 /3
- Remote central locking with deadlocks
- Twin sliding rear doors, manual
- Rear tailgate with window, heated system and wiper

In Car Entertainment

- Bluetooth® telephone facilityDAB radio (Digital Audio Broadcasting)
- Mirror Screen®
 - Apple CarPlay™ - Android Auto
- USB socket
- 4-speaker radio + 4 tweeters, MP3 compatible
- 7.0" capacitive touchscreen
- 12 V sockets (x3) (dashboard, lower glovebox and load area)

Exterior Features

- Body colour door mirrors
- Body-colour exterior door handles
- Body-colour front and rear bumpers (centre of rear bumper features black insert on long versions)
- Body colour side rubbing strips
- Radiator grille: chrome edge trim and black facets
- Roof mounted antenna

Exterior Lighting and Visibility

- Halogen front fog lights
- Halogen headlights
- Halogen rear fog lights
- Halogen rear lights (including braking and turn signal functions)
- Halogen rear numberplate lights (x2)
- Halogen third brake light
- LED daytime running lights
- Visibility Pack: automatic ignition of the lights, front automatic windshield wiper



Model shown is PEUGEOT e-Traveller Business VIP Standard length in optional Nimbus Grey metallic paint and free of charge optional row 3 seating.



BUSINESS

With the perfect balance of character and strength, Business is the perfect place to start your journey

In addition to the standard specification, Business versions benefit from the following additional features:

Safety and Security

- Curtain airbags 2nd-3rd row
- Puncture Repair Kit

Comfort and Convenience

- Manual air conditioning
- Parking sensors rear Electric parking brake - EV only
- Rear side windows: dark tinted (30% light transmission) fixed position row 2/3



Illustration of the standard seating configuration on Business VIP and Business (if select the option WAAS) versions for 8 people. Please note, image is for illustrative purposes, trim and specification are standard, optional or unavailable according to level.

Interior Features

- Dashboard: opened upper central storage Decorative inlays: Silver Grey
- Instrument display panel: white LCD matrix displayand 4x dials (rev counter, speed, fuel gauge and water temperature)
- Flooring: TPO plastic
- Seating (9 seats):
 - Seating: Grey 'Mica' cloth trim
 - Dual front passenger bench seat
 - Row 2: removable seats
 - Row 2: 3 seater bench (1/3 2/3 split), removable without tools, Isofix standard
 - Row 3 seater bench (1/3 2/3 split), removable without tools, Isofix standard
 - Twin sliding rear doors, manual

In Car Entertainment

- 12V sockets (x3) (dashboard, lower glovebox, and load area)

Exterior Features

- 17" Black Steel Wheels



BUSINESS VIP

With added style and specification, enjoy the ultimate in understated luxury

In addition to the Business specification, Business VIP versions benefit from the following additional features:

Safety and Security

- PEUGEOT Connect SOS and Assistance

Comfort and Convenience

- Keyless Entry & Starting
- 180° colour réversing camera (remove rear parking sensors)
- Acoustic Pack (Acoustic windscreen and rear side windows)
- Additional non-programmable heating (Webasto)
- Additional soundproofing to passenger compartments
 Automatic dual zone climate control
- Map pockets on front seat backs
- Electric Parking Brake
- Footwell illumination (seating in row 1 and 2)
- Front interior light (x1 LED) with reading spotlights
- Fuel filler door: electrically lockable (linked to central
- PEUGEOT Open and Go (keyless entry and push button start)
- Reading spotlights LED (x3), in rear
- Rear side windows: extra-dark tinted (10% light transmission) fixed position row 2/3 (Standard / Long versions)
- Window blinds on row 2
- Twin 'hands free' electric sliding rear doors (includes foot operated sensors)

Interior Features

- Decorative inlays: Brushed aluminium
- Gear lever Leather gearknob and leather effect gaiter
- Instrument display panel: 3.5" colour display, 4 x dials (rev counter and speedo with illuminated chrome plate surround, plus fuel gauge and water temperature)
- Mistral floor mats with stitch detail
- Mistral full-grain multi-function leather steering wheel with stitch detail

Interior Features

- Flooring: Black carpet
 - Closed and flocked storage on dashboard
- Sunshade curtains on side windows
- Seating (8 seats):
 - Claudia Mistral leather seat trim
 - Driver and front passenger seat adjustable armrest, electric lumbar, electric multi-way adjustment
 - Driver and front passenger seat massage function, seat heating
 - Row 2: 3 seater leather bench (1/3 2/3 split) on rails with longitudinal and backrest angle adjustment
 - Row 3, 3 additional leather seats on rails, (1/3 2/3), removable, with 3 x Isofix mounting points. Includes longitudinal and back rest angle adjustment.
 - Tray tables on front seat backs

In Car Entertainment

- Connected 3D Navigation*
 - Automatic connection via PEUGEOT Connect
 - TomTom[®] Live updates (3 year subscription)[^]
 - SpeedCam / Danger Zones (3 year subscription)^
 - HiFi Pack (5 speakers + 4 tweeters and subwoofer)
- Voice recognition (radio, navigation and telephony)
- 12V sockets (x4) (dashboard, lower glovebox, rear cabin and load area)

Exterior Features

- Body-colour exterior door handles with chrome detail
- Visibility pack + Electrochrome rear view mirror (auto dimming)
- 17" 'Phoenix' alloy wheels

^{*}Additional terms and conditions apply to connected services, including customer acceptance of location sharing prior to activation

PEUGEOT e-Traveller: Lengths and Versions

Lenaths

Designed to fit your life, with two lengths available, there is a PEUGEOT e-Traveller to suit everyone. The two different lengths are made up of a combination of one wheelbase lengths and two rear overhangs. The two lengths are as follows:

Standard: Measuring in at 4.95m in length, Standard combines a longer wheelbase with a short rear overhang. Standard length provides the perfect balance between manoeuvrability and practicality. The longer wheelbase provides extra rear seat legroom and a larger boot area whilst the compact rear overhang ensures a comfortable fit within car park spaces.

Long: Measuring in at 5.30m in length, Long combines a long wheelbase with a long rear overhang for optimum practicality. Perfect for larger families or VIP transportation. PEUGEOT recommend the fitment of the optional 3rd row seats to take full advantage of the cavernous levels of space available.

All versions of PEUGEOT e-Traveller are limited to a height of 1.9m, this allows easy access to height restricted car parks.



PEUGEOT e-Traveller Standard



PEUGEOT e-Traveller Long



PEUGEOT e-Traveller Business VIP

PEUGEOT e-Traveller Range

PEUGEOT e-Traveller has been designed with both families and businesses in mind, and is dedicated to passenger transport and leisure.

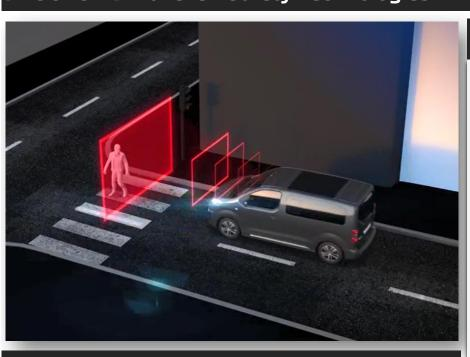
Available in Business or Business VIP trim, the e-Traveller meets the different needs of families and businesses thanks to its changeable seat layout, with sliding and removable capabilities. This flexibility allows you to maximise interior space and enjoy driving comfort. Passengers can take advantage of the air conditioning in 2nd row and be protected by integrated sun blinds.

Luggage in the boot can be easily accessed due to an opening rear window. With space, practicality, comfort and an easily cleanable interior, the PEUGEOT e-Traveller can cater for numerous customer needs. The PEUGEOT e-Traveller can carry up to 9 people with 1,500 litres of boot volume, up to 5 people with 3,000 litres or 4,900 litres due to its removable seats in row 2 and 3.



PEUGEOT e-Traveller Business

PEUGEOT e-Traveller: Safety Technologies



Blind Spot Monitoring

Active Blind Spot Detection (ABSD) - Optional as part of Safety Pack

With PEUGEOT e-Traveller you can enjoy the feeling of having eyes in the back of your head with blind spot monitoring. This intelligent system uses lateral ultrasound sensors to cover areas out of your field of vision around the ouside of the vehicle. The driver is alerted via the illumination of an LED in either side door mirror on the presence of a car, lorry, motorbike or bicycle in the blind spot. The system works when overtaking a slower vehicle or when overtaken by a faster vehicle. This intelligent feature operates from speeds as low as 8mph right up to the National Speed Limit.

Only optional as part of Safety Pack, blind spot monitoring improves confidence behind the wheel and is particularly useful for motorway driving.

Automatic Emergency Braking System (AEBS2)

Automatic Emergency Braking System (AEBS2)


An intelligent autonomous braking system designed to avoid a collision or limit its severity by reducing the vehicle's speed. The

system is triggered if the driver does not react quickly enough, by activating the vehicle's brakes.

A multifunction camera located at the top of the windscreen and a

radar mounted at the front of the vehicle are able to detect obstructions on the road. The system is able to detect vehicles that are moving in the same direction or are at a stop, together with pedestrians in the road.

Distance Alert System - Optional as part of Safety Pack Working in conjunction with the AEBS2, the distance alert function warns the driver if the vehicle risks a collision with the vehicle in front or a pedestrian in the road. Two levels of warning are available, the first 'Amber' warning provides a visual alert to the potential risk. In a more a severe instance a 'Red' visual and audible alert indicate a collision is imminent and driver action is required, failure to act triggers the AEBS2, for added peace of mind.




Lane Departure Warning

Lane Departure Warning - Optional as part of the Safety Pack

A system that monitors continuous and discontinuous lines and warns the driver if a longitudinal lane marking on the ground is accidentally crossed. If steering deviation is detected, you are alerted by a flashing indicator on the digital instrument panel and an audible signal in the cabin.

Visible via the instrument display panel or head up display (where specified), the lane departure warning system is particulary useful on motorways.




Driver Attention Alert

Driver Attention Alert - standard on all versions Linked to the Safety Pack, to help you stay sharp and alert behind the wheel, PEUGEOT e-Traveller features a two stage driver alert system for added safety on the road, comprising:

Driver Attention Alert 1 (DAA1) - standard on all models - it is important to take frequent breaks when travelling over long distances, to better guarantee your safety and the safety of those around you. All PEUGEOT e-Traveller models feature a timed alert system that operates at speeds in excess of 40mph, after two hours of driving a message is displayed recommending that you take a break.

Driver Attention Alert 3 (DAA3) optional as part of Safety Pack controlled by a camera at the top of the windscreen designed to analyse the vehicle's trajectory, this active system evaluates the vigilance of the driver at speeds of over 40mph.

By identifying deviations relative to the road markings, PEUGEOT e-Traveller is able to determine whether the vehicle's behaviour reflects a certain degree of driver drowsiness or inattention. If it is felt that the driver needs to take better care on the road a visual and audible alert will occur. If more than three instances occur, the driver will be advised to take a break.



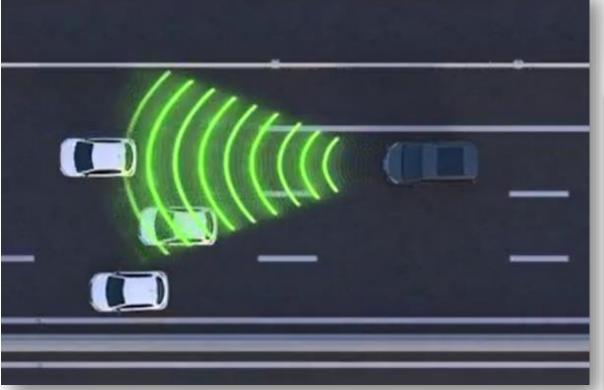
Adaptive Cruise Control

Adaptive Cruise Control - Optional as part of Safety Pack

Controlled via a radar mounted at the front of the vehicle, the adaptive cruise control system provides the following key function:

• Automatic maintenance of the vehicles speed, at the value set by the driver.

The system detects a vehicle driving in front in the same direction and can use engine braking to reduce the vehicles speed.





PEUGEOT Connect SOS and Assistance

PEUGEOT Connect SOS & AssistanceStandard on Business VIP

A vehicle locating communication unit, this feature can be used manually (dedicated SOS button on the console) or automatically (if pyrotechnic devices are deployed). It locates the vehicle precisely and triggers the sending of the appropriate emergency services for a rapid response.

PEUGEOT are the pioneers of this technology, since launching in 2003. The system is subscription free with no additional charges and uses a GPS module and SIM card (built in to the system).

Speed Limit Recognition

Speed Limit Recognition and RecommendationOptional as part of the Safety Pack

Using the windscreen mounted camera, PEUGEOTe-Traveller features speed limit sign recognition, leaving you in no doubt over the speed limit. Upon detecting a speed limit sign this information is read by the camera and displayed in colour on the digital instrument panel.

In addition to been made aware of the speed the driver also has the option to adapt their speed to the speed limit on the particular road via the vehicles cruise control stalk. The vehicle will then adjust its speed accordingly.

On roads without speed signs, a satellite feed via the navigation system will provide speed limits for major roads.



PEUGEOT Smartbeam Assistance

PEUGEOT Smartbeam Assistance - Optional as part of Safety Pack

Linked to the Safety Pack, PEUGEOT Smartbeam Assistance gives you one less thing to think about when driving at night. Controlled via a windscreen mounted camera, the system continuously analyses driving conditions, for instance the proximity of other vehicles.

PEUGEOT Smartbeam Assistance automatically switches headlights to full beam when conditions allow, allowing you to tap into the full potential of the halogen or Xenon headlights, dependent on version.



PEUGEOT e-Traveller: Innovative Technologies



180° Colour Reversing Camera

180° Colour Reversing Camera - Standard on Business VIP and optional as part of Connect Pack (remove rear parking sensor)

A camera located on the rear of the vehicle is linked to the 7.0" capacitive colour touchscreen. Offering increased visibility when reversing, with a selection of views to choose from, you'll never look back:

- Rear Grid View: a clear view of obstructions to the rear of the vehicle coupled with grid lines oriented to the positioning of the steering wheel, offering perspective for distances of one and two metres respectively from the rear bumper.
- **180° View:** Divides the screen into three zones, offering a clear view of vehicles approaching from the side. Perfect for safely reversing out of parking spaces.
- Overhead View: the camera records the surroundings during a manoeuvre to reconstitute an overhead rear view of the vehicle in its immediate environment, making it easier to manoeuvre between surrounding obstacles.

Connected 3D Navigation

Connected 3D Navigation* - Standard on Business VIP and optional as part of Connect Pack

Linked to the 7.0" capacitive colour touchscreen, the system includes European mapping, 3D city mapping and voice recognition (for radio, navigation and telephone functions). The system also includes a 3 year subscription^ to PEUGEOT Connect allowing an automatic, permanent connection to online navigation services (in partnership with TomTom®). Key features of PEUGEOT Connect include:

- TomTom® Traffic: Real-time updates on traffic conditions (traffic jams, road works) and suggested alternative routes.
- **Local Weather:** Displays forecasted weather conditions along the route.
- · Fuel Stations: Displays nearby fuel stations and pricing.
- Parking: Displays prices and availability
- Local search: Access address and contact detail information for a point of interest.

*Additional terms and conditions apply to connected services, including customer acceptance of location sharing prior to activation. ^Subject to subscription — after you have taken delivery of your vehicle, please subscribe on: https://services-store.peugeot.co.uk



Mirror Screen®

Mirror Screen® - Standard on all versions

Allows the mirroring of a compatible smartphone screen to access the key functionality on the handset. Once paired functions are displayed on the 7.0" capacitive colour touchscreen. System features vary by provider/phone and can include navigation, text display, text reading, media functionality voice control. Mirror Screen® uses the following systems:

Apple CarPlay™



Android Auto Apple CarP



*For further information on Apple CarPlay $^{\mathtt{M}}$ and smartphone compatibility please visit : https://www.apple.com/ios/carplay/

For information on Android Auto and smartphone compatibility please visit: https://www.android.com/auto/





Twin 'Hands Free' Electric Sliding Rear Doors

Twin 'Hands Free' Electric Sliding Rear Doors - Standard on Business VIP and optional as part of the Easy Access Pack

To make access that little bit easier, PEUGEOT e-Traveller with electric sliding side door technology can help to make life just that bit easier. Featuring a sensor located under the rear bumper, both on the left and right sides, a simple foot movement underneath the bumper is all that is required (vehicle key must be within range) to open and close the side doors.

In addition the doors can be electrically operated using the exterior door handles, buttons on the door interior facia panels, interior rear door handles, dashboard and keyless entry enabled key fob. With a large opening aperture the twin sliding doors provide enhanced practicality and access, particularly in tight parking scenarios.

PEUGEOT Open and Go - Standard on Business VIP and optional as part of the Easy Access Pack

In conjunction with the twin electric door feature is PEUGEOT Open and Go. Using sensors mounted in the exterior door handles, PEUGEOT e-Traveller can be opened without removing the key from your pocket or bag, simply grab the handle and the vehicle will automatically unlock. Once inside a simple press of the stop start button is all that is required.



Euro NCAP Rating

PEUGEOT e-Traveller offers optimum protection for you and your family. All models feature curtain, front and side airbags as standard. Additional protection is available with 2nd and 3rd row curtain airbags as optional. Airbag protection comprises:

Driver & front passenger airbags: providing frontal protection for front seat occupants.

Front side airbags: located in the seat frame on the outside edge of the front seats frames; they inflate between front seat occupants and the front doors, providing, chest, abdomen and pelvic protection in a side

Curtain airbags: located in the cant rail on either side of e-Traveller, these deploy in a side impact and provide head protection for both front and rear occupants in a side impact.

In addition, deployment of the airbags causes the fuel supply to be cut off, doors will automatically unlock, hazard warning lights will activate and PEUGEOT Connect SOS (standard on Business VIP) will automatically trigger and contact the emergency services if no response is received from occupants on-board.

In recognition of all of the above, PEUGEOT e-Traveller was awarded the maximum, 5 star rating from Euro NCAP, the largest independent vehicle safety assessor in Europe.



Window Blinds and Tray Tables On Front Seat

comfort. As standard on Business VIP the large row 2 windows come

fitted with retractable window blinds. Coupled with the dark tinted windows, this ensures optimum privacy and shelter from bright

Taking further inspiration from the world of aviation, PEUGEOT e-

Traveller also features tray tables on front seat backs. Featuring a

Window Blinds and Tray Tables On Front Seat Backs

In row 2, PEUGEOT e-Traveller passengers can enjoy enhanced

Intelligent Storage Solutions: Front Door Pockets

Intelligent Storage Solutions

Intelligent Storage Solutions - (Dependent on version)

PEUGEOT e-Traveller has been carefully designed to offer useful storage solutions to accommodate all of the items needed for daily life, plus a bit more for good measure. With over 40 litres of storage on offer, areas include:

Upper Glovebox, with Lid: Offering 7 litres of space under the opening lid, also includes illumination.

Front Door Pockets: Offering 10 litres of storage in each, these can also accommodate 1.5 litre bottles. Both front doors feature upper and lower pockets.

In addition all versions feature open lower glove boxes, dashboard central storage compartments that offer over 5 litres. Business versions specified with the dual front pasenger seat also feature an underfloor storage compartment offering an extra litres of storage.



Family Friendly Features: Isofix Mounting Points x3

Family Friendly Features

Family Friendly Features: (Dependent on version)

PEUGEOT Traveller has been designed with the family in mind. On top of the oustanding practicality, e-Traveller also features family focussed

Electric Child Locks: Offering peace of mind on the move, electric child locks ensure that the rear doors stay safely secured whilst on the

Isofix Mounting Points: Offering a minimum of 3 sets of Isofix mounting points across row 2 (including top tethers, PEUGEOT e-Traveller offers secure transport for baby and child seats. As a result of the practical vehicle shape, 3 child seats will comfortably fit sit by side. For larger families up to 6 sets of Isofix mounting points can be



Panoramic Cielo Glass Roof

Panoramic Cielo Glass Roof

Panoramic Cielo Glass Roof - Optional as part of Design pack on

Enjoy the world outside with PEUGEOT e-Traveller. Divided into two glass panels that bathe the cabin in natural light, the panoramic cielo glass roof enhances the interior ambiance onboard PEUGEOT

Measuring 1000mm x 400mm the two panels are divided by an 'aviation style' air conditioning panel, complete with 6 vents, temperature and fan speed adjustment as well as lighting.

If the summer sun proves to be too much each panel is fitted with a black out blind and to further enhance the mood onboard at night. white LED ambient lighting flanks the inner sides of the glass panels to give a soft glow.

Boot Space and Modularity

Boot Space and Modularity

Window Blinds and Tray Tables On Front Seat Backs

With a choice of two lengths available PEUGEOT e-Traveller offers a wealth of configurations, in 5 seat mode boot space ranges from 1624 dm3 to 2011 dm3 for Standard and Long versions respectively. Coupled with the cavernous boot area, are some really useful touches including a very low load sill, particularly useful when loading heavy or bulky items. The boot also offers a very wide aperture and inside, the large, uniform, square boot area ensures that every last part of the is accessible and useable. Further pratical touches include:

Boot Load Restraint Net - Available as aftersales accessory - this large net helps to secure smaller items and prevent them from shifting whilst on the move, the net is secured via the fixing rings located in the corners of the

Split Opening Tailgate - Optional as part of Design pack - a great feature if space at the rear of the vehicle is at a premium, provides quick access to the boot area and allows items to be placed directly onto the parcel shelf



Boot Load Restraint Net



Split Opening Tailgate

Live the Power of Choice

Full Electric Vehicle

The PEUGEOT e-Traveller not only comes with a full range of diesel powertrains to choose from, but is also available as a full electric vehicle. For even more versatility, both the Standard and Long lengths are available with the 50 kWh battery and allow a range of up to 148 miles (WLTP).

Charging Flexibility

The PEUGEOT e-Traveller offers ultimate charging flexibility with two available on-board chargers and 3 modes available.

Two types of on-board chargers are available, a 7.4 kW singlephase charger as standard, or an 11 kW three-phase charger (available as an option).

Domestic (AC): from a standard socket, full charge in 31 hours (accessory cable needed)

Fast (AC) from a 7.4 kW wallbox full charge in 7.5 hours and from a 11 kW wallbox full charge in just 5 hours

Rapid (DC) 100kW public rapid charge terminals allow 80% charge in just 30 minutes



PEUGEOT e-Traveller Front View

PEUGEOT e-Traveller Rear View



Technical

Electric 50 kWh 136hp motor

The PEUGEOT e-Traveller offers a lively and stimulating drive thanks to its full electric motor. You benefit from immediate reactivity with 260Nm of torque from 0mph. The silent engine offers a serene drive without vibration.

EMP2 Platform

Based on the **EMP2** (Efficient Modular Platform) multi-energy modular platform, the PEUGEOT e-Traveller offers a full electric powertrain, with a maximum power of 100 kW and a maximum torque of 260 Nm.

Range

148 miles WLTP

EV Services

MyPEUGEOT App:

Charge management: Control, plan, launch and check the vehicle's charge

Climate preset: Remotely plan and control the heating or air conditioning in the interior of your car.

e-Coaching: Consumption logs and statistics

Charging Pass:

PEUGEOT will provide access to certain UK public charging points through a free subscription for an introductory period.

Usage

The PEUGEOT e-Traveller offers 3 driving modes from the mode selector:

Eco (60 kW, 180 Nm): for optimising range Normal (80 kW, 210 Nm): for everyday use Power (100 kW, 260 Nm): for optimal performance

Two braking modes are available:

Moderate

Emphasised (accessible from push "B", for "Brake" located on the gearbox control), for increased deceleration when the accelerator pedal is released

All versions of the PEUGEOT e-Traveller are equipped with the Electric Parking Brake, freeing up floor space.




e-Traveller Charging Capability

Styling

The PEUGEOT e-Traveller comes with distinctive and exclusive touch:

A specific 'e' monogram badging as well as the name of the car at the rear.



'e' Monogram Badging

Technology

The head up display evolves to share the necessary information the driver needs to correctly handle a full Electric vehicle:

A powermetre for displaying consumption (ECO, POWER or CHARGE)

A consumption gauge for heating and air conditioning A battery level gauge

A colour matrix to display energy flows, charge monitoring (current or delayed), on-board computer information and range

In the centre of the vehicle is the touchscreen from which you can access the "Electric" menu:

"Flow' to view the live energy flow

"Statistics" to display the consumption statistics

"Charge" which allows you to programme a deferred charge

In addition, you can view the available charging points, the remaining range, or set the passenger compartment's heating preconditioning settings.

AVAS: Acoustic Vehicle Alerting System.

Generates a sound when travelling at low speed, audible outside the vehicle for pedestrian safety (Standard on Electric versions).



PEUGEOT e-Traveller Range: Price List

	LENGTH	ENGINE	FUEL	RDE2 COMPLIANT	НР	TITRE CODE (DIALOG DESCRIPTION)	CO ₂ g/km*	BASIC MRRP	VAT (£)	TOTAL MRRP	OTR COSTS	ON THE ROAD MRRP	P11D VALUE (£)	2020/21 BIK %
Business	Standard	Electric 50 kWh 136^	Electric	-	136	1PK0NNQESFT0A0G0 (BUS STD ELEC)	0	34,983.33	6,996.67	41,980.00	805	42,785.00	42,730.00	0
	Long	Electric 50 kWh 136^	Electric	-	136	1PK0NPQESFT0A0G0 (BUS LONG ELEC)	0	35,683.33	7,136.67	42,820.00	805	43,625.00	43,570.00	0
Business VIP	Standard	Electric 50 kWh 136^	Electric	-	136	1PKONNSESFTOAOGO (BUS VIP STD ELEC)	0	39,908.33	7,981.67	47,890.00	805	48,695.00	48,640.00	0
	Long	Electric 50 kWh 136^	Electric	-	136	1PKONPSESFT0A0G0 (BUS VIP LONG ELEC)	0	40,608.33	8,121.67	48,730.00	805	49,535.00	49,480.00	0

^{*} Please note, CO2 emissions quoted are for standard vehicles only, fitment of selected seating options, alloy wheels and Grip Control® can impact quoted figures, plese refer to 'Options' and 'Tech Spec' pages for further detail.

CO2 figures, P11D values, BIK% and MRRP pricing shown above are for a standard vehicle without any additional optional equipment. CO2 figures are used to calculate Vehicle Excise Duty (VED) for the first registration of the vehicle and BIK%. The addition of optional extras could increase the certified CO2 emission output. This in turn may affect the amount of VED payable upon registration, and, for company car drivers, the amount of Benefit in Kind (BIK) tax payable.

For further information on CO2 and pricing for vehicles with optional equipment, please visit www.peugeot.co.uk and configure your chosen vehicle with your preferred options.

Figures shown are for comparison purposes and should only be compared to the fuel consumption and CO2 values of other cars tested to the same technical standard.

The fuel consumption achieved, and CO2 produced, in real world conditions will depend upon a number of factors including, but not limited to: the accessories fitted (pre and post registration); variations in weather; driving styles and vehicle load. The WLTP (Worldwide Harmonised Light Vehicles Test Procedure) is used to measure fuel consumption and CO2 figures.**'On the Road' MRRP includes registration plates and delivery to retailer (including VAT), 12 months' Vehicle Excise Duty and new vehicle registration fee of £55. Excludes fuel and insurance.

All information and prices correct at time of publication, but are subject to change at any time without prior notice (which may occur as a result of matters including, but not limited to, any changes in legislation and/or any changes by the government).



PEUGEOT e-Traveller Range: Options						
Standard						
Optional		NESS	NESS ID	Basic RRP £ Excluding VAT	@ 20%	Fotal RRP £ Including VAT
Unavailable -		BUSIN	BUSINI	Basic Exclu	VAT	Total Inclu V/
PAINT						
Ice White	POPR	•	•	0.00	0.00	0.00
Metallic paint	M0	0	O	495.83	99.17	595.00
SAFETY AND SECURITY						
Safety Pack: - Lane Departure Warning - acoustic and visual (LI01) - A windshield camera, an athermic windshield, an interior mirror basement, a front radar, front fog lamps, a matrix instrument panel, and a touchscreen RCC/NAC - Drive Assist Pack (with VAEBS) (D403)	LI01	•	-	825.00	165.00	990.00
- Parking sensors: front and rear with blind spot monitoring system (UB03) Safety Pack: - Lane Departure Warning - acoustic and visual (LI01) - Driver Assist Pack (with AEBS2 (ICE) and VAEBS (BEV)) (D403) - Blind Spot Detection (A001)	LI01	-	O	825.00	165.00	990.00
- Parking sensors: front and rear (UB03) Driver Pack: - Leather steering wheel (VH04) - Multifonction steering wheel (audio control) - PEUGEOT Open & Go (YD01) - Electric Parking Brake - Electrochrome rearview mirror (RL05) - Driver heated seat (NA03)	VH04	0	•	525.00	105.00	630.00
PEUGEOT Connect SOS and Assistance	YR07	0	•	166.67	33.33	200.00
COMFORT AND CONVENIENCE						
Easy Access Pack: - PEUGEOT Open & Go (YD01) - Twin ' hands-free' electric sliding rear doors (includes foot-operated sensors) (HL04), Fuel filler door electrically lockable, 12V plug B-pillar driver side - Multifunction steering wheel (audio control)	WZ09	•	•	950.00	190.00	1,140.00
Design pack: -Split opening tailgate window (WO07) - Rear side windows: extra-dark tinted (10% light transmission) fixed position row 2 /3 (VD18) - 17" 'Phoenix' Alloy Wheel (ZHCQ)	W007	O	-	825.00	165.00	990.00
Design pack: - Panoramic glazed roof (OK01) - Split opening tailgate window (WO07)	OK01	-	O	712.50	142.50	855.00
Auto A/C Pack: - Automatic air conditioning and rear seat 'aviation style' air conditioning panel (NR02) - Athermic windshield (RE07) - 12V plug (b-pillar)	NR02	•	•	750.00	150.00	900.00
INTERIOR FEATURES						
VIP Pack (5 rear seats): - Row 2: x2 armchair 'saloon' configuration on rails, removable and reversible (includes armrests, Isofix child seat fittings, x2 sets including top tether) (AL35) - Central table on rail (compatible with both 4 x armchair configuration or 2 x armchair and 1 x row 3 1/3 2/3 seating) (D701)	AL35	-	0	458.33	91.67	550.00
VIP Pack (4 rear seats): - Row 3: x2 armchair 'saloon' configuration on rails, removable and reversible (includes armrests, Isofix child seat fittings, x2 sets including top tether) (AN01)	AN01	-	O	450.00	90.00	540.00
- Central table on rail (compatible with both 4 x armchair configuration or 2 x armchair and 1 x row 3 1/3 2/3 seating) (D701) Remove seats in row 3	AN00	0		0.00	0.00	0.00
Driver and front passenger seats with adjustable armrest	WAAS	O	-	0.00	0.00	0.00
IN CAR ENTERTAINMENT						
Connected Pack: - Connected 3D Navigation*: includes PEUGEOT Connect SOS and Assistance and SpeedCam / Danger Zones (3-year subscription)*^ (WLX7) - Rear Camera (QK01) (remove rear parking sensor) - Matrix instrument panel and Multifunction steering wheel (audio control)	WLX7	•	•	525.00	105.00	630.00
Converter Pack: - Alternator/battery reinforced (BQ01) - Towing predisposal (AQ11) - Towing connector (BSG-RQ) (QC02/QC06)	BQ01	O	O	333.33	66.67	400.00
11kW Tri-phase On Board Charger	LZ04	0	O	333.33	66.67	400.00

^{*}Additional terms and conditions apply to connected services, including customer acceptance of location sharing prior to activation. ^Subject to subscription — after you have taken delivery of your vehicle, please subscribe on: https://services-store.peugeot.co.uk/

Standard	•		
Optional	O		
Unavailable	-	BUSINESS	BUSINESS
ODYSTYLE			
Door MPV (Multi Purpo		•	•
RS (Aptillack Braking S	Y ystem) with Electronic Brakeforce Distribution (EBD)		
	and front passenger airbags	•	
	passenger side airbags (head and thorax)	•	•
Airbags: Front and rear c	urtain airbags	•	•
	n compatible (volumetric alarm system), dead locking for passenger and rear area	•	•
incl. sliding doors) Automatic door locking v	when moving off		
	Alerting System. Generates a sound when travelling at low speed, audible outside	•	•
he vehicle for pedestriar lectric versions only		•	•
Cruise control and speed	limiter	•	•
DAA1 (Driver attenton ale		•	•
Blind spot monitoring sy		0	•
Electric child locking fund	-		
Emergency fuel cut off (i Rear parking assist	Treverse of Comploin		
Electric Parking Brake (S	tandard on EV)		
standard if Driver Pack		0	
· · ·	80°) with display on the touchscreen	-	
Exterior temperature ind	eadrests and rear retractable headrests (x3), height-adjustable.	•	
Front three-point retracta			
-ront tinee-point retracta	able Searbeits		_
Front ventilated disc bral	kes, rear disc brakes	•	
Gear Shift Indicator		•	•
Headlights left on / door	open audible warning	•	
Hill start assist function		•	•
sofix child seat fittings (x3 sets including top tether) for rear seats	•	•
PEUGEOT Connect SOS	and Assistance (Standard on Business Electric versions)	O	•
Puncture Repair Kit		•	•
Rear three-point retracta		•	
Seatbeit not rastened or Tyre pressure sensors (ir	unfastened audible and visual alert for front seats	•	
COMPORT AND CONVE			
COMFORT AND CONVE			
fif automatic A/C		O*	
Not available on Electric vers	mable heating (Webasto) sions	-	
	g to passenger compartments	-	•
Automatic air conditionir Standard if rear A/C (NR02)		O *	•
Cup-holders (x2, dashbo		•	
Cup-holders (x2, located		•	
Easy entry pack, include	s: PEUGEOT Open & Go (YD01), Twin 'hands free' electric sliding rear doors (includes HL04), Fuel filler door electrically lockable, 12V plug B-pillar driver side, Multifunction	•	
Electric, folding and heat		•	
	vith reach- and rake-adjustable steering column	•	
ootwell illumination (se	ating in row 1 and 2)	-	
Front interior light with re	eading spotlights (x2)	•	
Front interior light (v1 l El	D) with reading spotlights (x2 LED)		4
	passenger side, retractable with damping		
Heated rear windscreen		•	
lluminated boot area		•	
lluminated vanity mirror	white color) along the roof arch	•	
\maketacco	and the second second second second second second		

	BUSINESS	BUSINESS
Map pockets on front seat backs	-	•
Mechanical handbrake	•	•
Multifunction trip computer	•	•
One-touch electric front windows with pinch protection	•	•
Parking sensors or camera - rear PEUGEOT Open and Go (keyless entry and push button start)	0	
Reading spotlights (x2), in rear	•	-
Reading spotlights, LED (x3), in rear	-	•
Rear seat 'aviation style' air conditioning panel	•	•
Rear seat 'aviation style' air conditioning panel: x6 ceiling mounted air vents	O	•
Rear seat 'aviation style' air conditioning panel: temperature and fan speed adjustment	•	•
Rear seat 'aviation style' air conditioning panel: floor mounted air vents	0	•
Rear side windows: dark tinted (30% light transmission) fixed position row 2 /3	•	-
Rear side windows: extra-dark tinted (10% light transmission) fixed position row 2	O	•
Rear side windows: extra-dark tinted (10% light transmission) fixed position row 3	•	•
Remote central locking with deadlocks	•	•
Rear tailgate with window, heated system and wiper	•	•
Split opening tailgate, with heated system and wiper	O	O
Dark tinted opening window on tailgate (opacity level 75 %)	O	O
Dark tinted fix window on tailgate (opacity level 75 %)	C	•
Tinted fix window on tailgate (opacity level 30 %) * Standard if rear tailgate + side windows tinted	•*	•*
Twin sliding rear doors, manual	•	-
Twin 'hands free' electric sliding rear doors (includes foot operated sensors)	O	•
INTERIOR FEATURES		
Dashboard: chrome airvent surround trim		
Dashboard: closesd central storage compartment		
Dashboard: lower glovebox, open without lid	-	
Dashboard: Closed and flocked central upper storage and passenger upper glove box	_	
Dashboard: upper glovebox, with lid and illumination	•	
Decorative inlays to dashboard, door and side panels	•	•
Decorative inlays: Silver Grey	•	
Decorative inlays: Brushed aluminium	-	•
Door pockets: front (including storage for 1.5L bottles)	•	•
Door pockets: rear (including storage for 500ml bottles)	•	•
Fixing rings (x4) in load area (Standard versions)	•	•
Fixing rings (x6) in load area (Long versions)	•	•
Flooring: black carpet	-	•
Flooring: TPO plastic	•	-
Gear lever - automatic with rotary 'drive mode selector'	-	•
Gear lever - manual with black gearknob and leather effect gaiter trim (6 speed gearbox)	•	-
Gear lever - manual with leather gearknob and leather effect gaiter trim (6 speed gearbox)	-	•
RCC A2 with 7 "capacitive touch screen (KML, Bluetooth, USB x1, Bi-tuner, Mirror-Screen, HiFi Surround, VP1, Androïd-Auto, Apple-Carplay)	•	-
NAC V4.1 (navigation system) with 7 "capacitive touch screen (connected 3D navigation, KML, Bluetooth, USB x1, Tri-tuner, Mirror-Screen, HiFi Surround, Wifi, voice recognition, VP1, Androïd-Auto, Apple-Carplay) + thermal preconditioning and delayed charge programmation (EV only)	0	•
Chromed radio frame	•	•
Mistral floor mats with stitch detail Mistral full-grain multi-function leather steering wheel with stitch detail and multifunction controls on steering	-	•
column	0	
Plastic coated steering wheel with multifunction controls on steering column	•	
Rear parcel shelf (without lining)	•	•
Roof lining - light grey	•	•

Satin chrome finish to front interior door handles

Standard	•		
Optional	O		
Unavailable	-		
		BUSINESS	BUSINESS
Window blinds (rear		-	•
Seating: driver seat	with armrest and lumbar (or shelf-folding).	•	•
Seating: driver seat	mechanical lumbar adjustment	•	-
Seating: heated driv * Standard if electric pa	er seat (control on the seat) rk brake	•*	•
Seating: driver and f	ront passenger seat adjustable armrest	0	•
Seating: driver and f	ront passenger seat mechanical longitudinal adjustment	•	-
Seating: driver and f	ront passenger seat mechanical back rest angle adjustment	•	-
backrest angle, heig	ther front seats (driver & front passenger) with electric adjustments : length, ht, lumbar, heated and massage. No adjusment memory.	-	•
	y seater, include central seat findividual front seats, control on the dashboard if 2 passenger front bench.	-	•
_	vidual VIP leather front seats with comfort leather casing and headrests, ools, Isofix standard. Rail Mounted and Returnable Drop & Go (shelf-folding &	-	O
Seating: Dual front p	passenger bench seat with under-seat storage	•	-
Seating: Row 2: 3 se	ater bench (1/3 2/3 split) on rails with longitudinal and backrest angle adjustment	-	•
Seating: Row 2: 3 se	eater bench (1/3 2/3 split)	•	-
_	dividual VIP seats (Leather) with comfort leather casing and headrests, removable standard. Rail Mounted and Returnable Drop & Go (Flat folding Storage at the	-	•
Seating: Row 2: rem	ovable seats	•	•
Seating: Row 3 (1/3 2	2/3 split) seater bench (trito or Vinyl)	•	-
_	eats T3C on rails, (1/3 2/3), textil or leather, removable, with 3 x Isofix mounting gitudinal and back rest angle adjustment	-	•
_	dividual VIP armchairs (Leather) with comfort leather casing and headrests, ools, Isofix standard. Rail Mounted and Returnable Drop & Go (Flat folding Storage	-	•
Seating: Row 2: Rea	r armchairs (x2)	-	•
Seating: Row 2: Rea	r armchairs (x2): armrests on both sides	-	O
Seating: Row 2: Rea style seating)	r armchairs (x2): removable and reversible (can be fitted backwards for lounge	-	•
Seating: Row 2: Rea	r armchairs (x2): Isofix mounting points and top tethers on all seats	-	O
Seating: Grey 'Mica'	cloth trim	•	-
Seating: Claudia Mis	stral leather seat trim	-	•

PEUGEOT e-Traveller Range: Equipments

Tray tables on front seat backs

Remove if Pack VIP 6 seats (AN01).


Rear Luggage cover

IN CAR ENTERTAINMENT		
Bluetooth® telephone facility	•	•
Connected 3D Navigation: includes I om I om® Live updates and SpeedCam / Danger Zones (3 year subscription)*^	0	•
DAB Radio (Digital Audio Broadcasting)	•	•
HIFI Pack (Amplifier + subwoofer under single passenger seat + center channel loudspeaker on dashboard, 2 tweeters on A-pillar + 2 front woofers in panels AV, 2 tweeters + 2 woofers in door pannel of 2nd row panel)r)	-	•
Mirror Screen®: (Apple CarPlay™ and Android Auto)	•	•
Voice recognition (radio, navigation and telephony features)	O	•
BT microphones on roof 1st row, on passenger side *Standard if RCC or NAC standard	•*	•*
4-Speaker radio + 4 tweeters, MP3 compatible	•	-
7.0" capacitive colour touchscreen	•	•
12V sockets (x3) (dashboard, lower glovebox, and load area)	•	-
12V sockets (x4) (dashboard, lower glovebox, rear cabin and load area)	-	•

EXTERIOR FEATURES		
Exterior rearview mirror cover Perla Nera black painted	•	•

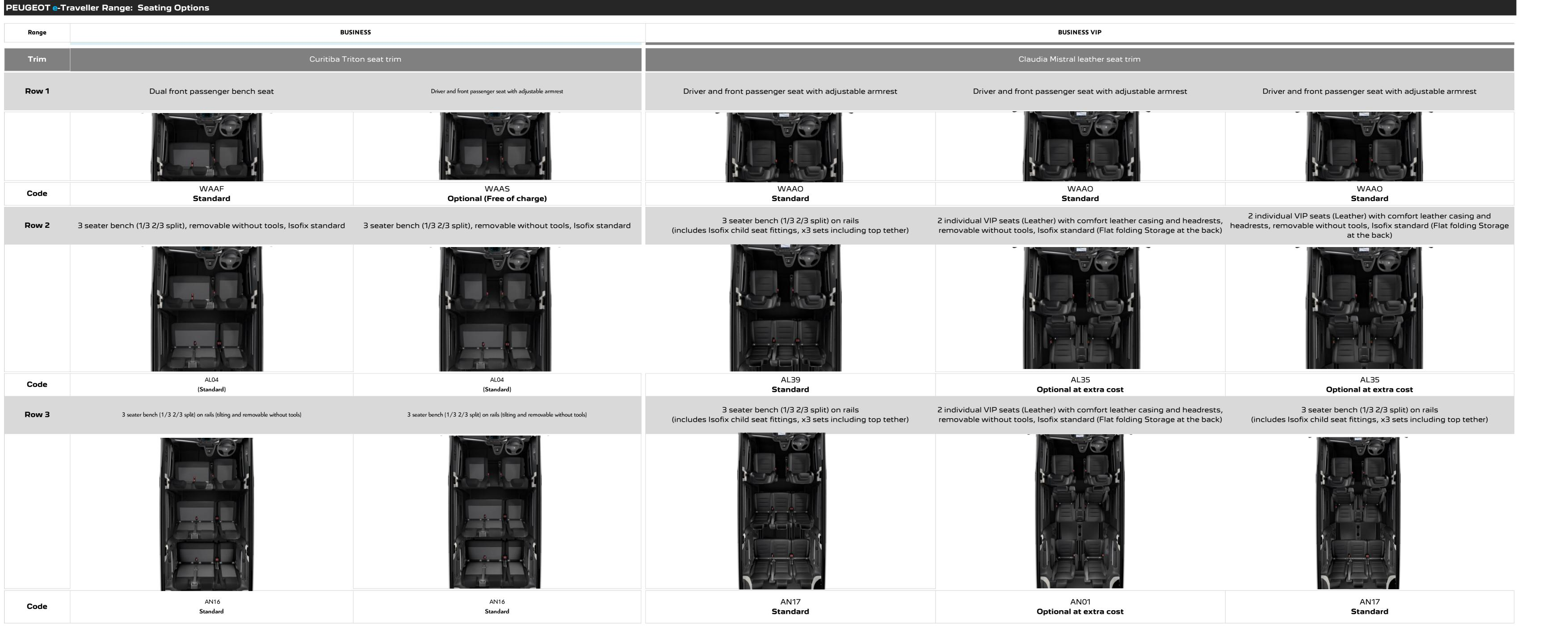
	BUSINESS	BUSINESS
Body-colour exterior door handles	•	-
Body-colour exterior door handles with chrome detail * Standard if Easy Access Pack selected and without fleet color.	O*	•
Body-colour front and rear bumpers (centre of rear bumper features black insert on long versions)	•	•
Body colour side rubbing strips	•	•
Panoramic cielo glass roof (including x2 manual blackout blinds and 'aviation style' centre panel) Not available on Electric Business Long versions (9 seats)	O	O
Radiator grille: chrome edge trim and black facets	•	•
Roof mounted aerial 200mm	•	•
17" Full wheel cover on black steel wheel	•	-
17" 'Phoenix' alloy wheels	O	•

EXTERIOR LIGHTING AND VISIBILITY		
Halogen front fog lights	•	•
Halogen headlights	•	-
Halogen rear fog lights	•	•
Halogen rear lights (including braking and turn signal functions)	•	•
Halogen rear numberplate lights (x2)	•	•
Halogen third brake light	•	•
LED daytime running lights	•	•
Visibility Pack: automatic ignition of the lights, front automatic windshield wiper	•	•
Electrochrome rear view mirror	O	•



^{*}Additional terms and conditions apply to connected services, including customer acceptance of location sharing prior to activation.

[^]Subject to subscription – after you have taken delivery of your vehicle, please subscribe on: https://services-store.peugeot.co.uk/



		BUSINESS	BUSINESS VIP
Upholstery		Curitiba Grey Cloth	Claudia Mistral leather seat trim
Trim Code		43FT	CYFX
Flooring / Roof-li	ning	TPO plastic / Light grey	Black carpet / Light grey
SOLID PAINT			
Ice White	P0PR	•	•
METALLIC PAINT			
Nera Black	M09V	•	•
Cumulus Grey	MOF4	•	•
Nimbus Grey	MOVL	0	•
Rich Oak	M0G6	0	0



Ice White



Nera Black



Nimbus Grey



Cumulus Grey



Rich Oak

PEUGEOT e-Traveller Range: Upholstery Options

	BUSINESS	BUSINESS VIP
Upholstery	Curitiba Triton seat trim	Claudia Mistral leather seat trim
Trim Code	43FT	CYFX
Seat Trim Availability	•	•
	Silver Grey	'Brushed Aluminium'
Dashboard and Door Panel finish	Standard with all paint finishes	Standard with all paint finishes
Panel Finish Availability	•	•

PEUGEOT e-Traveller Range: Wheel Options

17" Full wheel cover on Black Steel wheels (ZHCJ)	
17" 'Phoenix' alloy wheels (ZHCQ)	

BUSINESS	BUSINESS VIP
•	
0	•



17" Full wheel cover on Black Steel Wheel



17" 'Phoenix' Alloy Wheel



Curitiba Triton seat trim



Claudia Mistral leather seat trim



Claudia Mistral leather seat trim Standard on Business VIP trim level

50kWh Electric Battery

	Derivative	Standard length Business / Business VIP	Long length Business / Business VIP					
	Maximum power hp (Kw)	136 (100) @ 5500						
	Maximum torque Nm / rpm	260 / 3674						
AA N	Battery Capacity (kWh) / Battery power (kW)	50						
<u> </u>	Battery Warranty	8 Year / 100,000 mile traction battery warranty						
Ы Н	Electric Energy Consumption (Wh/km)	230 - 284						
DRIVET	Electric Range WLTP (miles)	148						
	Service Schedule	Initial operation 8,000 miles / 1 Year, first scheduled service 16,000 miles / 2 Years, then every 16,000 miles / 2 Years thereafter						
	On Board Charger (kW)	7.	4					
BRAKES	Front and rear discs	•						
CUEDENCION	Front suspension	Pseudo MacPherson						
SUSPENSION AND	Rear suspension	Panhard bar rear train						
TYRES	Size - 17" tyres	225/55 R17 101Y - 7.00J17 ET46						
ONS	Carbon monoxide (mg/km) Total hydrocarbons (mg/km) Nitrogen Oxides (mg/km)							
REGULATED	Total Hydrocarbons + Nitrogen Oxides (mg/km) Particulate Matter (mg/km)	-						
ш ш	Carbon Dioxide (CO2) emissions Combined (g/km)**	0						
	Maximum speed (mph)	81						
PERFORMANCE	Acceleration 0-62 mph driver only (sec)	10.8						
	Gross vehicle weight	2950	2965					
<u>Z</u>	Mass in service	2142	2162					
ICLE GHT G)	Kerb weight	1894	1914					
A YE X	Gross train weight	3950	3965					
VEHICLE WEIGHT INFORMATION (KG)	Maximum braked trailer weight	1000						
_	Maximum tow ball weight	6	0					
INSURANC E CODES	Business	TBC	TBC					
E CO	Business VIP	TBC	TBC					

The fuel consumption or electric range achieved, and CO2 produced (where applicable), in real world conditions will depend upon a number of factors including, but not limited to: the accessories fitted (pre and post registration); the starting charge of the battery; variations in weather; driving styles and vehicle load. The WLTP (Worldwide Harmonised Light Vehicles Test Procedure) is used to measure fuel consumption, electric range and CO2 figures. Figures shown are for comparison purposes and should only be compared to the fuel consumption, electric range and CO2 values of other cars tested to the same technical standard.

Figures quoted reflect a range of configurations (including non-UK market vehicles) and are subject to changes resulting from ongoing product development, range evolutions, testing and evaluations.

Figures shown are for comparison purposes and should only be compared to the fuel consumption and CO2 values of other cars tested to the same technical standard.

^{^ &#}x27;LOW': Low speed city driving, representative of city centre driving, maximum 35mph.

^{^^ &#}x27;MEDIUM': Medium speed town driving, representative of town or suburban driving, maximum 50mph.

^{^^^ &#}x27;HIGH': High speed rural driving, representative of A-road or dual carriageway driving, maximum 60mph.

^{^* &#}x27;EXTRA HIGH': Extra High speed motorway driving, representative of a typical European motorway, maximum 81mph.

^{^*^ &#}x27;COMBINED': A mixed journey average of all elements

PEUGEOT e-Traveller Range: Dimensions

VERSIONS	Standard	Long					
Exterior dimensions (mm)							
Length	4959	5309					
Front overhang	8	81					
Wheelbase	32	275					
Rear overhang	803 1153						
Width (excluding door mirrors)	1920						
Width (door mirrors unfolded)	Width (door mirrors unfolded) 2204						
Front track at wheel centre	1627						
Rear track at wheel centre	1600						
Height (1)	1890						
Height with larger payload (1)	1930	1935					
Height with raised suspension (1)	1935	1940					
Ground clearance (1)	15	50					
Ground clearance with raised suspension (1)	17	75					
Dimensions of rear doors (mm)*							
Maximum width of rear doors	1212						
Maximum height of rear doors	1177						
Minimum load sill height (1)	584	584					
Maximum load sill height (1)	653	664					
Dimensions of side doors (mm)							
Width of aperture	93	33					
Height of aperture	1181						
Interior dimensions (mm)							
Maximum load height	1337	1339					
Maximum load length (with folding 1 st row passenger seat)	3161	3511					
Load length (behind the 1 st row)	2413	2763					
Load width between wheel arches	12	28					
Maximum waiste width 1 st row / 2 nd row / 3 rd row 1515 / 1586 / 1570							
Interior volumes (L)* (see over 6.3)							
Boot load volume (seat height) (2)	1700	2100					
Boot load volume (roof height) (2)	2550	3100					
Maximum number of seats	8 (Bus VIP)- 9 (Bus)						
Turning circle (m)							
Turning circle between kerbs	veen kerbs 12.4						







12.9



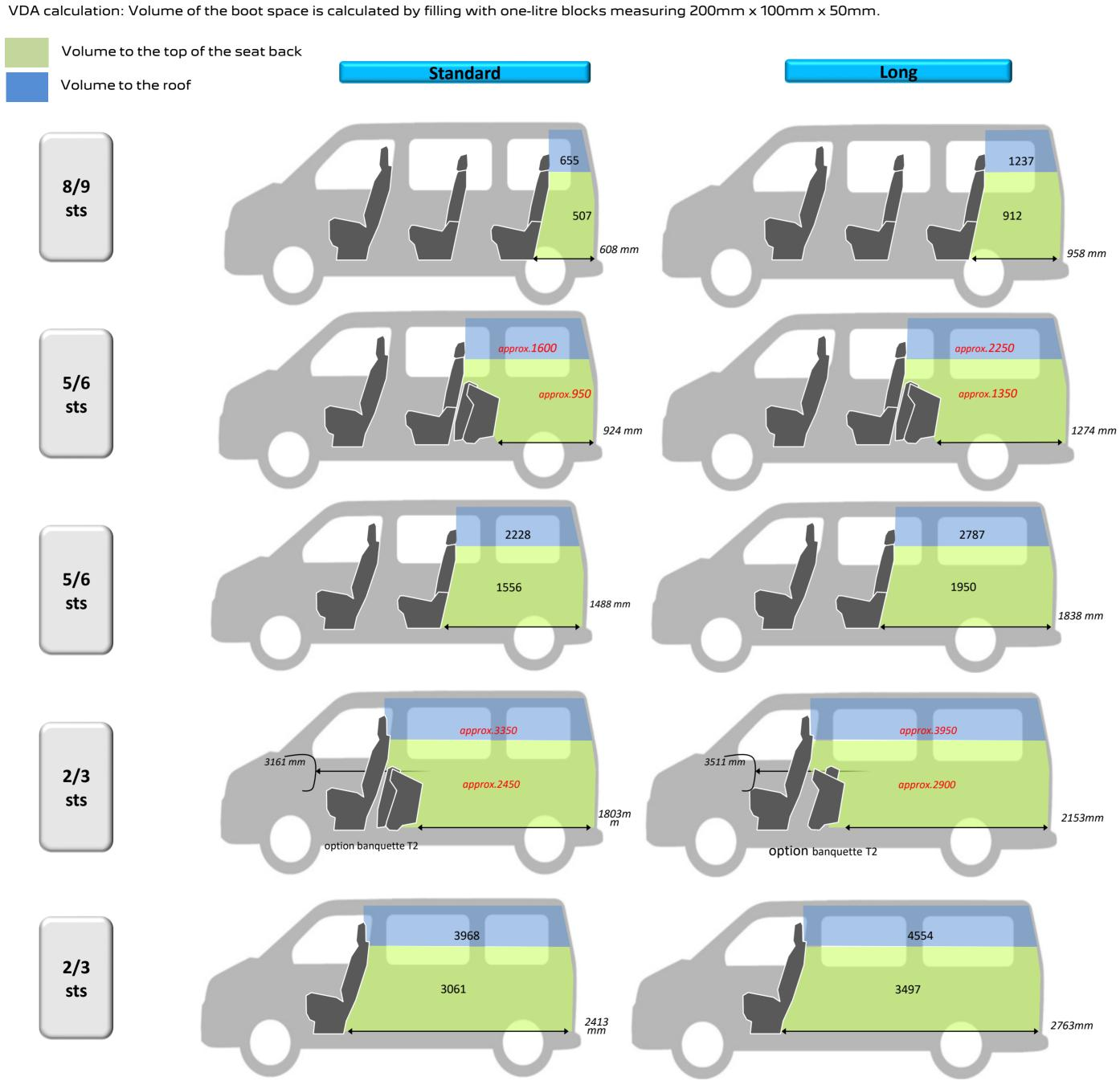
(2) Standa (3) Long

Turning circle between walls

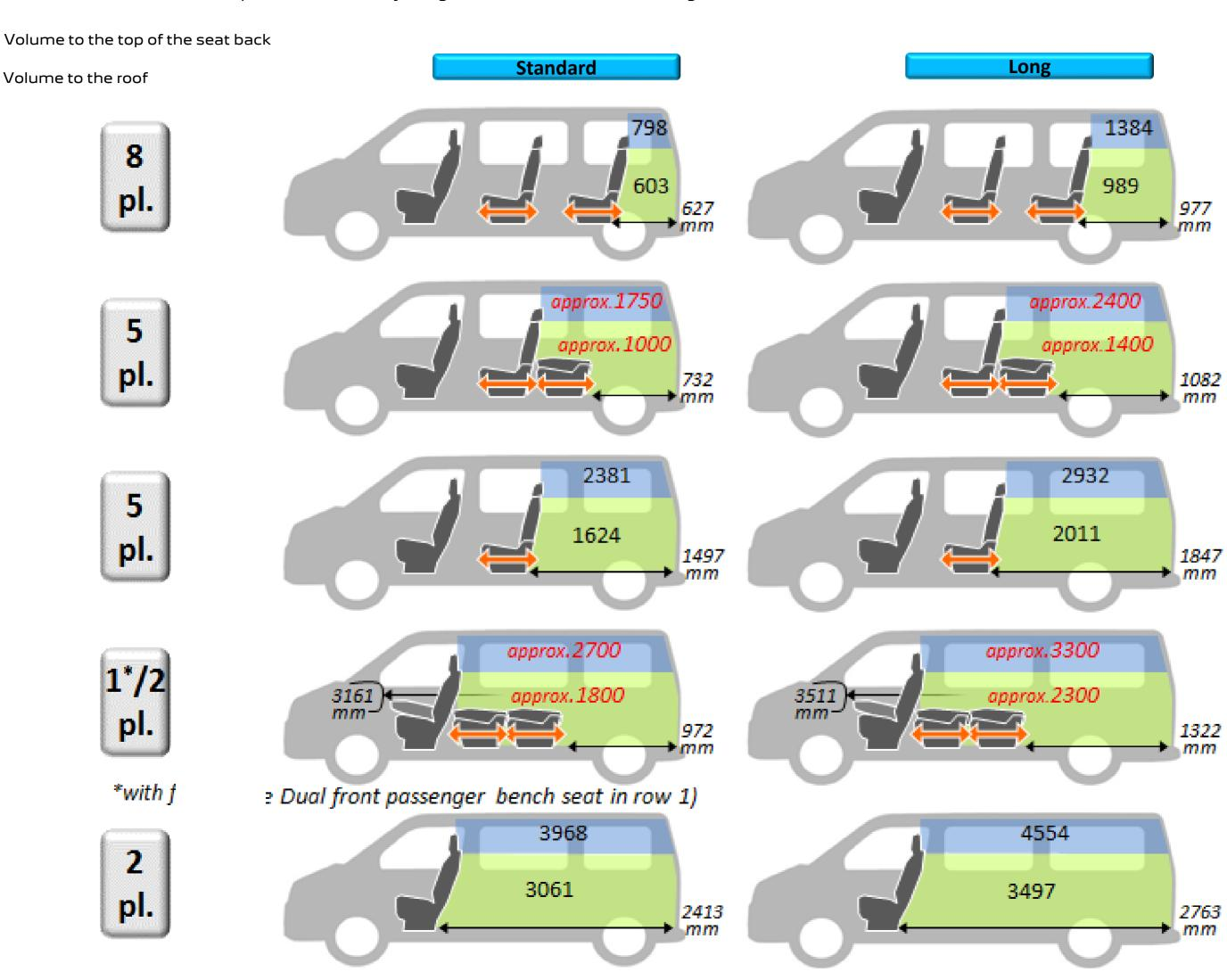
(2) In a standard configuration (without third row)

⁽¹⁾ Vehicle in running order

PEUGEOT e-Traveller Range: Business Dimensions



VDA calculation: Volume of the boot space is calculated by filling with one-litre blocks measuring 200mm x 100mm x 50mm.



PEUGEOT e-Traveller Range: Service Contracts

PEUGEOT offers two levels of Service Contract:

PEUGEOT Service Plans

What's included:

- PEUGEOT Service Plans offer complete assurance that all your servicing costs will be completely covered for the duration of the plan
- We offer PEUGEOT Service Plans for up to five years with many mileage options
- · One-off up front or monthly direct debit payment options available
- · All packages are affordable and inflation proof, which means they will remain at a fixed cost for the duration of the plan.

Monthly price examples*:

36 Months / 30,000 Miles		48 Months / 40,000 Miles	60 Months / 50,000 Miles			
e-Traveller	£8.69 per month	£11.35 per month	£10.85 per month			

^{*} Price examples based on an annual mileage of 10,000 per annum


A PEUGEOT Service Plan can be purchased up to 12 months after registration date. The prices quoted above are indicative, for a bespoke quote please contact your local PEUGEOT Retailer. If the plan is taken out after the date of registration an additional payment will be required to cover this starting period. Any normal wear and tear maintenance work such as replacement of tyres, brake pads, brake discs, clutches, shock absorbers, wipers, batteries, bulbs, silencer, exhausts and windscreens are excluded. Servicing must be carried out by a PEUGEOT Authorised Repairer in the UK. PEUGEOT Motor Company reserve the right to change, amend or withdraw this product at any time.

Extended PEUGEOT Assistance*

What's included: Extension of your PEUGEOT Assistance Cover

- Offers you the opportunity to extend PEUGEOT Assistance up to a further two years
- Cover includes:
 - PEUGEOT Assistance from Home
 - PEUGEOT Roadside Assistance
 - PEUGEOT Recovery
 - PEUGEOT Onward Travel
 - PEUGEOT European Cover
- * Excludes non-vehicle induced faults

To find out about extending your PEUGEOT Assistance cover, call 0800 294 0294



Manufacturers Recommended Retail Price On The Road

The On the Road MRRP featured includes the following from April 2022:

		First Year VED	First Year VED	First Year VED	Annual Tax				Total OTR Costs		
Tax band	CO2 (g/km)	Diesel cars - RDE2				First Reg fee	Delivery	VAT @ 20% on	Diesel cars - RDE2	Total OTR Costs	Total OTR Costs
		standard	Diesel cars - all other *	Electric car	Electric car		Charge	Delivery	standard	Diesel cars - all other	Electric car
		Petrol cars							Petrol cars		
Α	0	£0.00	£0.00	£0.00	£0.00	£55.00	£625.00	£125.00	£805.00	£805.00	£805.00
В	1-50	£10.00	£25.00	£0.00	£145.00	£55.00	£625.00	£125.00	£815.00	£830.00	£805.00
С	51-75	£25.00	£120.00	£15.00	£145.00	£55.00	£625.00	£125.00	£830.00	£925.00	£820.00
D	76-90	£120.00	£150.00	£110.00	£145.00	£55.00	£625.00	£125.00	£925.00	£955.00	£915.00
E	91-100	£150.00	£170.00	£140.00	£145.00	£55.00	£625.00	£125.00	£955.00	£975.00	£945.00
F	101-110	£170.00	£190.00	£160.00	£145.00	£55.00	£625.00	£125.00	£975.00	£995.00	£965.00
G	111-130	£190.00	£230.00	£180.00	£145.00	£55.00	£625.00	£125.00	£995.00	£1,035.00	£985.00
Н	131-150	£230.00	£585.00	£220.00	£145.00	£55.00	£625.00	£125.00	£1,035.00	£1,390.00	£1,025.00
I	151-170	£585.00	£945.00	£575.00	£145.00	£55.00	£625.00	£125.00	£1,390.00	£1,750.00	£1,380.00
J	171-190	£945.00	£1,420.00	£935.00	£145.00	£55.00	£625.00	£125.00	£1,750.00	£2,225.00	£1,740.00
K	191-225	£1,420.00	£2,015.00	£1,410.00	£145.00	£55.00	£625.00	£125.00	£2,225.00	£2,820.00	£2,215.00
L	226-255	£2,015.00	£2,365.00	£2,005.00	£145.00	£55.00	£625.00	£125.00	£2,820.00	£3,170.00	£2,810.00
М	Over 255	£2,365.00	£2,365.00	£2,355.00	£145.00	£55.00	£625.00	£125.00	£3,170.00	£3,170.00	£3,160.00

^{*}Applies to diesel vehicles that do not meet the real driving emissions step 2 (RDE2) standard

VAT is calculated at 20%

VAT is not applicable to cars sold in the Channel Islands

Cars with a list price of over £40,000 when new pay an additional £325 per year on top of the £155 annual tax 'standard rate', for five years after the end of the first licence before returning to the rates listed above. This supplement does not apply to electric vehicles.

PEUGEOT 3 Years of Warranty

All vehicles first registered in the UK and purchased from a UK PEUGEOT Retailer benefit from a PEUGEOT 2 year unlimited mileage manufacturer's warranty and a free optional additional 1 year of warranty provided by the PEUGEOT Retail network in the UK.

PEUGEOT Assistance

All new PEUGEOTs come with PEUGEOT Assistance, our breakdown assistance service.

PEUGEOT Assistance is available every minute of the day and night; 365 days of the year, for you and anyone else driving your PEUGEOT with your permission. Full details are available at www.peugeot.co.uk

Terms and Conditions

All information and prices correct at time of publication, but are subject to change at any time without prior notice (which may occur as a result of matters including, but not limited to, any changes in legislation and/or any changes by the government).

It is our policy to continually improve our vehicles in every way. To avoid any misunderstandings you are advised to check with your PEUGEOT Retailer the prices, specification (including colour), equipment, accessories and equipment relating to any PEUGEOT vehicle and the exact cost and availability prior to ordering.

Where a feature is described as an option in this publication it should be assumed that it is at extra cost unless specifically stated otherwise.

Issued by Sales and Marketing, PEUGEOT Motor Company PLC, Pinley House, Sunbeam Way, Coventry CV3 1ND.







CHARTERSPEUGEOT.COM