



# NEW PEUGEOT BOXER

**PRICES - EQUIPMENT - TECHNICAL SPECIFICATIONS** 

Effective from 15th April 2024 2024A Model Year

#### LET'S BEGIN

# PEUGEOT BOXER

New PEUGEOT BOXER is the largest model in PEUGEOT's van line-up. Alongside an upgraded exterior and interior design, it features a new electric powertrain providing impressive enhancements to the range, latest-generation connectivity and more sophisticated driving aids.

The new BOXER's updated exterior styling reinforces its robust and attractive design while optimising its aerodynamic efficiency. The interior of the BOXER has also been extensively overhauled with a new steering wheel design, instrument cluster, dashboard, seat fabrics, and door panels.

<

PRICES

COLOURS, WHEELS & INTÉRIOR ES)

NEW E-BOXER

CO2 & FUEL ECONOMY



номе 🏠





**NEW** 

1

Ŋ

<

# PE IGEO BOXER

The new PEUGEOT BOXER is available in several versions, providing versatility for all business requirements.

PANEL VAN

PRICES

EQUIPMENT

OPTIONS


COLOURS, WHEELS & INTERIOR

TECHNICAL

CO₂ & FUEL ECONOMY

WEIGHTS & LOADS

NEW E-BOXER





# **PEUGEOT BOXER** | STANDARD EQUIPMENT BY EDITION

# PANEL VAN PROFESSIONAL

#### COMFORT AND CONVENIENCE

- Air conditioning (Manual on Diesel, Automatic on Electric)
- Rear parking sensors

<

- Front electric windows
- Twin lens door mirrors with electrically adjustable and heated upper mirror
- Cruise control with variable speed limiter (not available on Electric or 440 versions)
- Two cup holders and mobile phone storage in centre of lower dashboard
- Electric Parking Brake (Electric only)
- Keyless Entry and Go (Electric only)
- Electric Power Steering

#### SEATING

- Driver's seat with height, rake, reach and lumbar adjustment
- Driver's seat armrest
- Dual Passenger Benchseat

#### **TECHNOLOGY AND ENTERTAINMENT**

- 5" DAB Radio Bluetooth<sup>®</sup> USB (Diesel)
- 10" DAB Radio Touchscreen with Bluetooth, Apple CarPlay, Android Auto and Navigation (Electric)
- Full 7" Digital Cluster (Electric only)

#### SAFETY AND SECURITY

- Fixed full width steel bulkhead
- Electronic stability control (ESC)
- Driver's airbag
- Double passenger airbag
- Dead locks
- Fix and go kit
- Perimeter alarm
- · Rear visibility camera with dynamic gridlines
- Tyre Pressure Monitoring System (TPMS)
- Safety Kit:
- Advanced Emergency Braking System (AEBS) -Pedestrian and Cyclist
- Lane Support System
- Traffic Sign Recognition
- Driver Drowsiness Detection
- Intelligent Speed Assist
- Global Telematics Box
- Connected Services (Electric only)





EQUIPMENT

OPTIONS

COLOURS, WHEELS & INTERIOR

TECHNICAL

CO2 & FUEL ECONOMY

WEIGHTS & LOADS







# **PEUGEOT BOXER** | STANDARD EQUIPMENT BY EDITION

# PANEL VAN PROFESSIONAL

#### **EXTERIOR FEATURES**

- Side rubbing strips
- Steel wheels with centre cap
- Twin unglazed rear doors (opening to 180° panel van only)
- Nearside sliding side loading door
- Aerodynamic kit:
- Central Spoiler
- Air Guides
- Active Grille Shutter

#### WINDOW VAN

- Twin glazed rear doors (opening to 180°)
- Glazing to row 2, 3 and nearside sliding side loading door

PANEL VAN PRICES EQUIPMENT	OPTIONS
----------------------------	---------









DIMENSIONS



#### **PEUGEOT BOXER** | PRICES

ELECTRIC	LENGTH AND HEIGHT	MAXIMUM INDICATIVE PAYLOAD (KG)	LOAD SPACE (M³)*	GROSS VEHICLE WEIGHT (KG)	WLTP CO₂ G/KM**	LCDV CODES	PRICING EX. VAT	OTR RRP BEFORE PIVG EX. VAT	BASIC PRICE AFTER PIVG
PANEL VAN PROFESSIONAL EDITION									
e-Boxer Panel Van L3H2 435 Electric 110kWh 200 Professional	L3H2	635	13	3500	0	2PXE5LHYAFU0A010	£49,485.00	£50,535.00	£44,485.00
e-Boxer Panel Van L3H2 440 Electric 110kWh 200 Professional	L3H2	1385	13	4000	0	2PXE5MHYAFU0A010	£50,295.00	£51,345.00	£45,295.00
e-Boxer Panel Van L3H3 440 Electric 110kWh 200 Professional	L3H3	1360	15	4000	0	2PXE5PHYAFU0A010	£51,105.00	£52,155.00	£46,105.00
e-Boxer Panel Van L4H2 440 Electric 110kWh 200 Professional	L4H2	1340	15	4000	0	2PXE7MHYAFU0A010	£51,105.00	£52,155.00	£46,105.00
e-Boxer Panel Van L4H3 440 Electric 110kWh 200 Professional	L4H3	1310	17	4000	0	2PXE7PHYAFU0A010	£51,915.00	£52,965.00	£46,915.00
e-Boxer Window Van L4H2 440 Electric 110kWh 200 Professional	L4H2	1340	15	4000	0	2PXE7YHYAFU0A010	£51,555.00	£52,605.00	£46,555.00

All information and prices correct at time of publication, but are subject to change at any time without prior notice (which may occur as a result of matters including, but not limited to, any changes in legislation and/or any changes by the government). Please see our Prices and Specifications brochures or contact your local Peugeot Retailership for the most up-to-date prices and specification details for all models. CO2 figures above are for a standard vehicle without any additional optional equipment. The addition of optional extras could increase the

certified CO2 emission output. WLTP figures shown are for comparison purposes and should only be compared to the fuel consumption and CO2 values of other vans tested to the same technical standard. The fuel consumption achieved, and CO2 produced, in real world conditions will depend upon a number of factors including, but not limited to: the accessories fitted (pre and post registration); variations in weather; driving styles and vehicle load. The WLTP (Worldwide Harmonised Light Vehicles Test Procedure) is used to measure fuel consumption and CO2 figures. † All Manufacturer's Recommended Basic Prices are exclusive of V.A.T., Delivery to Retailer and Number Plates, Government First Registration Fee and Vehicle Excise Duty. ^ The Government PiVG is worked out at 35% of the Base Vehicle Price (incl. VAT) and including any discounts applied up to a maximum of £5,000.

PANEL VAN	PRICES	EQUIPMENT	OPTIONS	COLOURS, WHEELS & INTERIOR	TECHNICAL	CO₂ & FUEL ECONOMY	WEIGHTS LOADS
-----------	--------	-----------	---------	-------------------------------	-----------	-----------------------	------------------









#### **PEUGEOT BOXER** | PRICES

DIESEL	LENGTH	MAXIMUM INDICATIVE PAYLOAD (KG)	LOAD SPACE (M3)*	GROSS VEHICLE WEIGHT (KG)	WLTP CO₂ G/KM**	LCDV CODES	OTR RRP EX VAT	PRICING EX. VAT
PANEL VAN PROFESSIONAL EDITION - LIGHT								
Boxer Panel Van L2H1 335 BlueHDI 140 S&S 6-speed Manual Professional	L2	1425	10	3500	198	ТВА	£31,700.00	£30,315.00
Boxer Panel Van L2H2 335 BlueHDI 140 S&S 6-speed Manual Professional	L2	1400	11.5	3500	205	2PXE3KHOKKU0A010	£32,510.00	£31,125.00
Boxer Panel Van L2H2 335 BlueHDI 140 S&S EAT8 Professional	L2	1340	11.5	3500	226	2PXE3KHOK1U0A010	£34,610.00	£33,225.00
Boxer Panel Van L3H2 335 BlueHDI 140 S&S 6-speed Manual Professional	L3	1250	13	3500	205	2PXE5KHOKKU0A010	£33,320.00	£31,935.00
Boxer Panel Van L3H2 335 BlueHDI 140 S&S EAT8 Professional	L3	1290	13	3500	226	2PXE5KHOK1U0A010	£35,420.00	£34,035.00
Boxer Panel Van L3H3 335 BlueHDI 140 S&S 6-speed Manual Professional	L3	1325	15	3500	217	2PXE5NHOKKU0A010	£34,130.00	£32,745.00
WINDOW VAN PROFESSIONAL EDITION - LIGHT								
Boxer Window Van L3H2 335 BlueHDI 140 S&S 6-speed Manual Professional	L3	1350	13	3500	205	2PXE5WHOKKU0A010	£33,770.00	£32,385.00
PANEL VAN PROFESSIONAL EDITION - HEAVY								
Boxer Panel Van L3H2 435 BlueHDI 140 S&S 6-speed Manual Professional	L3	1310	13	3500	205	2PXE5LHOKKU0A010	£33,770.00	£32,385.00
Boxer Panel Van L4H2 435 BlueHDI 140 S&S 6-speed Manual Professional	L4	1265	15	3500	205	2PXE7LHOKKU0A010	£34,580.00	£33,195.00
Boxer Panel Van L4H3 435 BlueHDI 140 S&S 6-speed Manual Professional	L4	1235	17	3500	217	2PXE7OHOKKU0A010	£35,390.00	£34,005.00
Boxer Panel Van L4H2 440 BlueHDI 180 S&S EAT8 Professional	L4	1955	15	4000	TBC	2PXE7MHOR1U0A010	£38,720.00	£37,505.00
WINDOW VAN PROFESSIONAL EDITION - HEAVY								
Boxer Window Van L4H2 440 BlueHDI 140 S&S 6-speed Manual Professional	L4	1975	15	4000	TBC	2PXE7YHOKKU0A010	£35,670.00	£34,455.00

All information and prices correct at time of publication, but are subject to change at any time without prior notice (which may occur as a result of matters including, but not limited to, any changes in legislation and/or any changes by the government). Please see our Prices and Specifications brochures or contact your local Peugeot Retailership for the most up-to-date prices and specification details for all models. CO2 figures above are for a standard vehicle without any additional optional equipment. The addition of optional extras could increase the

certified CO2 emission output. WLTP figures shown are for comparison purposes and should only be compared to the fuel consumption and CO2 values of other vans tested to the same technical standard. The fuel consumption achieved, and CO2 produced, in real world conditions will depend upon a number of factors including, but not limited to: the accessories fitted (pre and post registration); variations in weather; driving styles and vehicle load. The WLTP (Worldwide Harmonised Light Vehicles Test Procedure) is

used to measure fuel consumption and CO2 figures. † All Manufacturer's Recommended Basic Prices are exclusive of V.A.T., Delivery to Retailer and Number Plates, Government First Registration Fee and Vehicle Excise Duty. ^ The Government PiVG is worked out at 35% of the Base Vehicle Price (incl. VAT) and including any discounts applied up to a maximum of £5,000.

PANEL VAN	PRICES	EQUIPMENT	OPTIONS	COLOURS, WHEELS & INTERIOR	TECHNICAL	CO₂ & FUEL ECONOMY	WEIGHT LOADS
-----------	--------	-----------	---------	-------------------------------	-----------	-----------------------	-----------------











#### **PEUGEOT BOXER** | EQUIPMENT (1/2)

**KEY:** ● STANDARD OPTIONAL - UNAVAILABLE

SPAB Radio Touchscene with Bluetooth, Apple CarPlay, Apple CarPlay,	DESCRIPTION	PROFESSIONAL
tr DB480 Touchscience with Bluetouth, Apple CarPlay, Android Auto and Navigetion (lefectric)         Full P2 Blue Cluster of With Bluetouth, Apple CarPlay, Android Auto and Navigetion (lefectric)         For addition (Beneir of Normannia Participae)         For addition (Beneir of Normannia Participae)         For addition (Deseir, Automatic on Deseir, Autom	TECHNOLOGY AND INFOTAINMENT	
10" DB Ratio Tochscreen with Elluctooth, apple CarPlay, Android Auto and Navigation (Electric)     Implement of the Construction of the Cons	5" DAB Radio Bluetooth® USB (Diesel)	
Constrained of Dised, Automatic on Electric) Are conditioning (Manual on Dised, Automatic on Electric) Are conditioning (Manual on Dised, Automatic on Electric) Are conditioned on Dised, Automatic on Electric) Are loss door minors with electrically adjustable and heated upper minor To cus conditioned storage in centre or 400 versions) Are conditioned on Dised, Automatic on 400 versions Are conditioned on	10" DAB Radio Touchscreen with Bluetooth, Apple CarPlay, Android Auto and Navigation (Electric)	•
Air conditioning Manual on Ellectiv()       ●         Rear parking sensors       ●         Four electric workows       ●         Toking control with warkele spaced limiter (net available on Ellectric of 400 versions)       ●         Tokic control with warkele spaced limiter (net available on Ellectric of 400 versions)       ●         Tokic control with warkele spaced limiter (net available on Ellectric of 400 versions)       ●         Tokic control with variable spaced limiter (net available on Ellectric of 400 versions)       ●         Tokic control with variable spaced limiter (net available on Ellectric of 400 versions)       ●         Tokic control with variable spaced limiter (net available on Ellectric of 400 versions)       ●         Tokic control with variable spaced limiter (net available on Ellectric of 400 versions)       ●         Tokic control with variable spaced limiter (net available on Ellectric on 400 versions)       ●         Tokic control with variable spaced limiter (net available on Ellectric on 400 versions)       ●         Tokic control with height, rate, each and lumber adjustrom       ●         Tokic space metheds       ●         Tokic space motions       ●	Full 7" Digital Cluster (Electric only)	•
Rear adving sensors       Image: Control of Cont	COMFORT AND CONVENIENCE	
First electric windows <ul> <li></li></ul>	Air conditioning (Manual on Diesel, Automatic on Electric)	•
Twin lens door mirrors with electrically adjustable and heated upper mirror <ul> <li>Character (not a vailable on Electric or 4d Versions)</li> <li>Character (not a vailable on Electric or 4d Versions)</li> <li>Character (not a vailable on Electric or 4d Versions)</li> <li>Character (not a vailable on Electric or 4d Versions)</li> <li>Character (not a vailable on Electric or 4d Versions)</li> <li>Character (not a vailable on Electric or 4d Versions)</li> <li>Character (not a vailable on Electric or 4d Versions)</li> <li>Character (not a vailable on Electric or 4d Versions)</li> <li>Character (not a vailable on Electric or 4d Versions)</li> <li>Character (not a vailable on Electric on 4d Versions)</li> <li>Character (not a vailable on Electric on 4d Versions)</li> <li>Character (not a vailable on Electric on 4d Versions)</li> <li>Character (not a vailable on Electric on 4d Versions)</li> </ul> <ul> <li>Character (not a vailable on Electric on 4d Versions)</li> </ul> <ul> <li>Character (not a vailable on Electric on 4d Versions)</li> <li>Character (not a vailable on Electric on 4d Versions)</li> <li>Character (not a vailable on Electric on 4d Versions)</li> <li>Character (not a vailable on Electric on 4d Versions)</li> <li>Character (not a vailable on Electric on 4d Versions)</li> <li>Character (not a vailable on Electric on 4d Versions)</li> <li>Character (not a vailable on Electric on 4d Versions)</li> <li>Character (not a vailable on Electric on 4d Versions)</li> <li>Character (not a vailable on Electric on 4d Versions)</li> <li>Character (not a vailable on Electric on 4d Versions)</li> <li>Character (not a vailable on Electric on 4d</li></ul>	Rear parking sensors	•
Civia control with variable pine storage in centre or lower dashboard <ul> <li>Control pickers and mobile phone storage in centre or lower dashboard</li> <li>Control pickers and mobile phone storage in centre or lower dashboard</li> <li>Control pickers and mobile phone storage in centre or lower dashboard</li> <li>Control pickers and Brack (Electric only)</li> <li>Control pickers and Brack (Electric only)</li></ul>	Front electric windows	•
Two cup holders and mobile phone storage in centre or lower dashboard       ●         Electric Parking Brake (Electric only)       ●         Keyless Entry and Ge (Electric only)       ●         SEATINO       ●         Driver's seat with height, rake, reach and lumber adjustment       ●         Deil Passenger Benchseat       ●         EXERION FEATURES       ●         Side rubbing strips       ●         Nealer Seat with neight, rake, reach and umber adjustment       ●         Deil Passenger Benchseat       ●         EXERION FEATURES       ●         Side rubbing strips       ●         Nataliac Paint       ●         Steal Vince cap       ●         Twing Jace fear doors (opening to 180°- panel van only)       ●         Naradig kei lading door       ●         Spare Wheel       ●         Acodynamic kit:       ●         Central Spoler       ●         Air Guides       ●	Twin lens door mirrors with electrically adjustable and heated upper mirror	•
Electric Parking Brake (Electric only) <ul> <li>Celevity and Go (Electric only)</li> <li>Celevity and Go (Electric only)</li> </ul> SEATINO <ul> <li>Celevity Seat with height, rake, reach and lumbar adjustment</li> <li>Driver's seat armrest</li> <li>Celevity Seat armrest</li> </ul> State Value Bracksea <ul> <li>Celevity Seat armrest</li> <li>Celevity Seat arm Seat Seat Seat Seat Seat Seat Seat Seat</li></ul>	Cruise control with variable speed limiter (not available on Electric or 440 versions)	•
Keyless Entry and Go (Electric only)Image: Constraint of the seat with height, rake, reach and lumbar adjustmentDriver's seat with height, rake, reach and lumbar adjustmentImage: Constraint of the seat armontDriver's seat armontImage: Constraint of the seat armontDual Passenger BenchseatImage: Constraint of the seat armontEXERIOR FEATURESImage: Constraint of the seat armontSide rubbing stripsImage: Constraint of the seat armontMeallic PaintImage: Constraint of the seat armontSteel webels with centre capImage: Constraint of the seat armontTwin unglazed eards (opening to 180°- panel van only)Image: Constraint of the seat armontNeardide side loading doorImage: Constraint of the seat armontSpare WheelImage: Constraint of the seat armontAcodynamic kit: Centry Spolier Air GuidesImage: Constraint of the seat armontSeat Seat Armont Centry Spolier Air GuidesImage: Constraint of the seat armont	Two cup holders and mobile phone storage in centre or lower dashboard	•
SETING Driver's seat with height, rake, reach and lumbar adjustment Driver's seat armrest Dual Passenger Benchseat EXTERIOR FEATURES Side rubbing strips Side rubbing strips Metallic Paint Steel wheels with centre cap Chevel stude card oors (opening to 180° - panel van only) Nearside sidiling ide loading door Spare Wheel Aecodynamic kit: Central Spoiler Air Guides	Electric Parking Brake (Electric only)	•
Diver's seat with height, rake, reach and lumbar adjustmentImage: Comparison of the seat and se	Keyless Entry and Go (Electric only)	•
Diver's seat armestImage: constraint of the seat armestDual Passenger BenchseatImage: constraint of the seat armestExtreme FeaturesImage: constraint of the seat armestSide rubbing stripsImage: constraint of the seat armestMetalic PaintImage: constraint of the seat armestStel whels with centre capImage: constraint of the seat armestNeural stalling side loading doorImage: constraint of the seat armestSpare WheelImage: constraint of the seat armestAerodynamic kit: Central Spoiler Air GuidesImage: constraint of the seat armestAre GuidesImage: constraint of the seat armest	SEATING	
Dual Passenge BenchseetImage: Constraint of the sector of the	Driver's seat with height, rake, reach and lumbar adjustment	•
EXTERIOR FEATURES Side rubbing strips Metallic Paint Steel wheels with centre cap Twin unglazed rear doors (opening to 180°- panel van only) Nearside sliding side loading door Spare Wheel Spare Wheel Central Spoiler Air Guides	Driver's seat armrest	•
Side rubbing stripsMetallic PaintOStel whels with centre capOTwin unglazed rear doors (opening to 180° - panel van only)ONearside sliding side loading doorOSpare WheelOSpare WheelOAerodynamic kit: Sproiger Air GuidesOSpare Spiler Air GuidesOSpare Spiler Air GuidesO	Dual Passenger Benchseat	•
Metallic PaintOSteel wheels with centre capITwin unglazed rear doors (opening to 180° - panel van only)INearside sliding side loading doorISpare WheelISpare WheelIAerodynamic kit: Central Spoiler Air GuidesISpare WheelISpare WheelI<		
Steel wheels with centre capImage: Comparing to 180° - panel van only)Twin unglazed rear doors (opening to 180° - panel van only)Image: Comparing to 180° - panel van only)Nearside sliding side loading doorImage: Comparing to 180° - panel van only)Spare WheelImage: Comparing to 180° - panel van only)Aerodynamic kit: Comtral Spoiler Air GuidesImage: Comparing to 180° - panel van only)	Side rubbing strips	•
Twin unglazed rear doors (opening to 180° - panel van only)Nearside sliding side loading doorSpare WheelAerodynamic kit: Central Spoiler Air GuidesSpare Wheel	Metallic Paint	0
Nearside loading doorImage: Constant of the second of the sec	Steel wheels with centre cap	•
Spare Wheel   Aerodynamic kit:   Central Spoiler   Air Guides	Twin unglazed rear doors (opening to 180° - panel van only)	•
Aerodynamic kit: Central Spoiler Air Guides	Nearside sliding side loading door	•
Central Spoiler Air Guides	Spare Wheel	0
Air Guides		
		•

PANEL VAN	PRICES	EQUIPMENT	OPTIONS	COLOURS, WHEELS & INTERIOR	TECHNICAL	CO₂ & FUEL ECONOMY	WEIGHTS LOADS
							4



ΡA	Ν	п	V	А	Ν



#### **PEUGEOT BOXER** | EQUIPMENT (2/2)

**KEY:** ● STANDARD OPTIONAL - UNAVAILABLE


DESCRIPTION
SAFETY AND SECURITY
Fixed full width steel bulkhead
Electronic stability control (ESC)
Driver's airbag
Double passenger airbag
Dead locks
Fix and go kit
Perimeter alarm
Rear visibility camera with dynamic gridlines
Tyre Pressure Monitoring System (TPMS)
Safety Kit:
Advanced Emergency Braking System (AEBS) - Pedestrian and Cyclist
Lane Support System
Traffic Sign Recognition
Driver Drowsiness Detection
Intelligent Speed Assist
Connected Services (Electric only)
WINDOW VAN
Twin glazed rear doors (opening to 180°)
Glazing to row 2, 3 and nearside sliding side loading door
Sliding side windows to second row

PANEL VAN	PRICES	EQUIPMENT	OPTIONS	COLOURS, WHEELS & INTERIOR	TECHNICAL	CO₂ & FUEL ECONOMY	WEIGHTS LOADS



#### PANEL VAN

#### PROFESSIONAL





# **PEUGEOT BOXER** | OPTIONS (1/5)

**KEY:** ● STANDARD O OPTIONAL - UNAVAILABLE

PACKS         Worksite Heavy:         - Traction plus         - M+S Tyres       Available on heavy versions only         - Double leaf rear suspension       Available on Diesel versions only         - Spare wheel winch       Not available on N2 versions         - Spare wheel       Not available on N2 versions         - Archwheel moldings       Person         Pace and sliding door	
<ul> <li>Traction plus</li> <li>M+S Tyres</li> <li>Available on heavy versions only</li> <li>Double leaf rear suspension</li> <li>Available on Diesel versions only</li> <li>Available on Diesel versions only</li> <li>Spare wheel</li> <li>Archwheel moldings</li> <li>Archwheel moldings</li> <li>Floor protections</li> <li>Full height wall protections (high level)</li> <li>T2v socket cargo area</li> <li>Z70 degree rear opening doors</li> <li>Central LED in cargo area</li> <li>Handles on rear and sliding door</li> </ul>	
- M+S Tyres       Available on heavy versions only       Jeen Double leaf rear suspension       Jeen Double leaf rear suspension on N2 versions on N2 versions on N2 versions         - Spare wheel       Not available on N2 versions       Not available on N2 versions         - Archwheel moldings       - Archwheel moldings       - Archwheel moldings         - Eargo Plus:       - Floor protections	
- Double leaf rear suspension       Available on Diesel versions only       Je         - Spare wheel winch       Not available on N2 versions       Not available on N2 versions         - Archwheel moldings       - Archwheel moldings	
- Spare wheel winch       Not available on N2 versions         - Spare wheel       - Archwheel moldings         - Archwheel moldings	
- Archwheel moldings  Cargo Plus: - Flor protections - Full height wall protections (high level) - 12v socket cargo area - 270 degree rear opening doors - Central LED in cargo area - Handles on rear and sliding door	6LK / J6LJ
- Archwheel moldings  Cargo Plus: - Floor protections - Full height wall protections (high level) - 12v socket cargo area - 270 degree rear opening doors - Central LED in cargo area - Handles on rear and sliding door	
Cargo Plus:   - Floor protections   - Full height wall protections (high level)   - 12v socket cargo area   - 270 degree rear opening doors   - Central LED in cargo area   - Handles on rear and sliding door	
- Floor protections - Full height wall protections (high level) - 12v socket cargo area - 270 degree rear opening doors - Central LED in cargo area - Handles on rear and sliding door	
- Full height wall protections (high level) - 12v socket cargo area - 270 degree rear opening doors - Central LED in cargo area - Handles on rear and sliding door	
- 12v socket cargo area - 270 degree rear opening doors - Central LED in cargo area - Handles on rear and sliding door	
- 270 degree rear opening doors - Central LED in cargo area - Handles on rear and sliding door	
- Central LED in cargo area - Handles on rear and sliding door	JECK
- Handles on rear and sliding door	
- Rear and sliding door LED in cargo area	
Conversion:	
- Transformation socket Available on Diesel only	JIO1
- Powerful alternator	
- Powerful battery	
Spare Wheel & Winch:	
- Spare wheel	RS03
- Spare wheel winch	
City Plus:	
- Blind spot assist & rear cross path detection	
- Electric folding wing mirrors Not available on N2 versions	J654
- 360 degree perimeter parking sensors	
- Digital rear view mirror	
City Plus N2:	
- Blind spot assist & rear cross path detection	J6S5
- 360 degree perimeter parking sensors Available on N2 versions only	
- Digital rear view mirror	

All prices are subject to VAT.

PANEL VAN	PRICES	EQUIPMENT	OPTIONS	COLOURS,	TECHNICAL	CO₂ & FUEL	WEIGHTS
	PRICES	EQUIPMENT	OFHONS	WHEELS & INTERIOR	TECHNICAL	ECONOMY	LOADS



#### PANEL VAN

PROFESSIONAL

£770.00

£1,310.00

£230.00

£180.00

£1,130.00

£1,130.00



EXTERIOR DIMENSIONS



# **PEUGEOT BOXER** | OPTIONS (2/5)

**KEY:** ● STANDARD OPTIONAL - UNAVAILABLE

DESCRIPTION	RESTRICTIONS	OPTION CODE
Techno Plus:		
- 10 inch radio NAV Android Auto / Apple CarPlay		
- Automatic climate control		
- Double USB charging port	Available on Diesel versions only	J6MA
- Connected Services		
- Wireless charger		
- Full digital cockpit		
Hands free & Socket:		
- Keyless entry and go	Available on Diesel versions only	J6LR
- Electric parking brake	Available of Diesel versions only	
- 230V socket		
Visibility Plus:		
- Rain and dusk sensors & high beam recognition	Not available on N2 versions	J6MV
- Fog lights with cornering function	Not available of the versions	
- Full LED headlamps		
Visibility Plus N2:		
- Rain and dusk sensors & high beam recognition	Available on N2 versions only	J6MW
- Full LED headlamps		
Style & Visibility Pack:		
- Painted bumpers		
- Black skid plates		
- 16" alloy diamond black wheels (Light)	Light versions only	Jean
- Rain and dusk sensors $arepsilon$ high beam recognition		
- Fog lights with cornering function		
- Full LED headlamps		

All	prices	are	subject	to	VAT.
-----	--------	-----	---------	----	------

					1		
PANEL VAN	PRICES	EQUIPMENT	OPTIONS	COLOURS, WHEELS & INTERIOR	TECHNICAL	CO₂ & FUEL ECONOMY	WEIGHTS LOADS

SHOWROOM



PANEL VAN PROFESSIONAL
£1,530.00
£450.00
£680.00
£590.00
£1,360.00





# **PEUGEOT BOXER** | OPTIONS (3/5)

**KEY:** ● STANDARD O OPTIONAL - UNAVAILABLE

DESCRIPTION	RESTRICTIONS	OPTION CODE
Style & Visibility Pack:		
- Painted bumpers		
- Black skid plates		VVəL
- 16" alloy diamond black wheels (Heavy)	Heavy versions only	76V V
- Rain and dusk sensors & high beam recognition		
- Fog lights with cornering function		
- Full LED headlamps		
Conversion - Electric:		
- Transformation socket	Available on Electric only	JIO1
- Powerful battery (105Ah)		
L2 Autonomous Driving - Electric:		
- Double USB charging port		
- Wireless charger		
- Leather steering wheel		
- Chromed air-vents	Available on Electric N1 only	J6UR
- Driver seat carter		
- 230V socket		
- Rain and dusk sensors & high beam recognition		
- Fog lights with cornering function		
L2 Autonomous Driving & Full LED Headlamp - Electric:		
- Double USB charging port		
- Wireless charger		
- Leather steering wheel		
- Chromed air-vents	Available on Electric N1 only	J6UT
- Driver seat carter		
- 230V socket		
- Rain and dusk sensors & high beam recognition		
- Fog lights with cornering function		
- Full LED headlamps		

All prices are subject to VAT.

PANEL VAN	PRICES	EQUIPMENT	OPTIONS	COLOURS, WHEELS & INTERIOR	TECHNICAL	CO₂ & FUEL ECONOMY	WEIGHTS LOADS





#### PROFESSIONAL

£1,360.00

£230.00

£1,090.00

£1,540.00







# PEUGEOT BOXER | OPTIONS (4/5)

**KEY:** STANDARD OOPTIONAL - UNAVAILABLE

DESCRIPTION	RESTRICTIONS	OPTION CODE
L2 Autonomous Driving - Diesel		
- L2 autonomous driving		
- Keyless entry and go		
- Electric parking brake		
- 230v socket		
- 10 inch radio NAV Android Auto / Apple CarPlay		
- Automatic climate control		
- Double USB charging port		
- Wireless charger	Available on auto versions only	JGUV
- Full digital cockpit	Not available on heavy versions	
- Chromed airvents		
- Leather steering wheel		
- Compartment under driver's seat		
- Driver seat carter		
- Medium fabric trim		
- Rain and dusk sensors & high beam recognition		
- Fog lights with cornering function		
L2 Autonomous Driving & Full LED Headlamp - Diesel		
- L2 autonomous driving		
- Keyless entry and go		
- Electric parking brake		
- 230v socket		
- 10 inch radio NAV Android Auto / Apple CarPlay		
- Automatic climate control		
- Double USB charging port		
- Wireless charger	Available on auto versions only	JGUX
- Full digital cockpit	Not available on heavy versions	
- Chromed airvents		
- Leather steering wheel		
- Compartment under driver's seat		
- Driver seat carter		
- Medium fabric trim		
- Rain and dusk sensors & high beam recognition		
- Fog lights with cornering function		
- Full LED headlamps		

All prices are subject to VAT.

PANEL VAN	PRICES	EQUIPMENT	OPTIONS	COLOURS, WHEELS & INTERIOR	TECHNICAL	CO₂ & FUEL ECONOMY	WEIGHT LOADS



#### PANEL VAN

#### PROFESSIONAL

£2,890.00

£3,340.00



#### **PEUGEOT BOXER** | OPTIONS (5/5)

KEY: STANDARD OOPTIONAL - UNAVAILABLE

<

>

DESCRIPTION	RESTRICTIONS	OPTION CODE
STANDALONE OPTIONS		
2nd sliding side door	-	PC12
Privacy side windows	-	VD10
Double Leaf Rear Suspension	Standard on Chassis Cabs Not available on Back to Back and Electric versions	SE08
Smart tachograph	Standard on 4,000kg+ GVW (N2)	HC09
Multi season tyre	-	MI32
Glazed partition	-	PX09
Metallic paint	-	No code
Engine sump protection	Currently closed for ordering Available on Diesel only	FX01
Additional key with remote control	Available on Diesel only	JA17
Front side air bags + window air bags	Not available on Chassis Crew Cab	NF04
Glazed sliding side door	Standard on Window Vans	PC10
Speed limiter (56 mph)	Standard on heavy versions 4,000kg+ (N2)	SB13
Sliding Glass in Sliding Doors	-	VG02
Fixed towing hook	Available on Diesel only	AQ03
Full wheel hub caps	Available on Diesel only	ZIAT/ ZIAV
Eat and Work Seat Bench	Available on Diesel only	WM21

A maximum of 8 individual options can be ordered. Option packs can contain up to four individual options.

EQUIPMENT



PANEL VAN
-----------

PROFESSIONAL

£410.00	
£270.00	
£120.00	
£630.00	
£270.00	
£140.00	
£650.00	
£90.00	
£50.00	
£540.00	
£230.00	
£0.00	
-	
£500.00	
£50.00	
твс	

#### **PEUGEOT BOXER** | COLOURS, WHEELS AND INTERIOR

DESCRIPTION	PROFESSIONAL	PRICING EX. VAT
	Black Cloth BTFX	-
SOLID	Ice White POPR	-
	Thunder Grey P02B	£800.00
	Expedition Grey P04K	£800.00
METALLIC	Metallic Cumulus Grey M0F4	£800.00
	Graphite Grey M0E9	£800.00
	Metallic Iron Grey M0ZW	£800.00



PANEL VAN

<

>

PRICES

EQUIPMENT

TECHNICAL

CO₂ & FUEL ECONOMY

SHOWROOM

FIND A RETAILER 💡

EXTERIOR DIMENSIONS



#### **PEUGEOT BOXER** | TECHNICAL

DESCRIPTION	BATTERY ELECTRIC VEHICLE 110 KWH	DESCRIPTION	BLUEH
ELECTRIC MOTOR		ENGINE	
Torque Nm	410 Nm	Capacity (cc)	Z
Max power CEE (kW (PS)/rpm)	200kW (272PS)	Cylinders / Valves	L
WLTP Range (Combined - City)	261 miles	Max power CEE (kW (hp)/rpm)	103kW (140
Battery	Lithium-ion 110 kWh	Max torque CEE (Nm (lb/ft)/rpm)	Manual: 350Nm Auto: 380Nm (2
CHARGING TIMES		Bore and stroke (mm)	-
Single Phase Wallbox (7.4kW) - Type 2 Socket	16h 40min	First materia	
Three Phase Wallbox (11kW) - Type 2 Socket	11h 45min	Fuel system	
Rapid (DC) Charging (150 kW) - CCS Socket	55min	Euro status	
TRANSMISSION		Stop & Start system	
Gearbox	Automatic electric drive with fixed gear ratio	TRANSMISSION	
PERFORMANCE		Gearbox	M
Max speed (mph)	80mph	Number of gears	
Acceleration (0-62 mph)	10 seconds	Gearbox	Aut
		Number of gears	
SERVICE		Driven wheels	F
BATTERY WARRANTY	8 years/100,000 miles/70% capacity	SUSPENSION	Front: P
			coil spi
			Rear: Long
			(re

**BRAKES FRONT/ REAR** 

FUEL TANK CAPACITY LITRES (GALLONS)

**ADBLUE TANK CAPACITY LITRES (GALLONS)** 

PANEL VAN	PRICES	EQUIPMENT	OPTIONS	COLOURS, WHEELS & INTERIOR	TECHNICAL	CO₂ & FUEL ECONOMY





#### DIESEL ENGINE INFORMATION HDI 140 S&S BLUEHDI 180 S&S 2184 2184 4/16 4/16 140PS) / 3500rpm 132kW (180PS) / 3500rpm lm (258lb/ft) / 1400rpm Auto: 450Nm (332lb/ft) / 1500rpm n (280lb/ft) / 1400rpm TBC TBC Diesel High pressure turbo-charged direct injection Euro 6.4 • Manual Manual 6 6 Automatic Automatic 8 8 FWD FWD Pseudo-Macpherson type with lower wishbone struts, springs, telescopic hydraulic dampers and anti-roll bar ongitudinal leaf springs with telescopic hydraulic dampers

(reinforced twin leaf on 4.0 Tonne GVW versions)

Ventilated discs / discs

90 (19.8)

18.6

# **PEUGEOT BOXER** | CO<sub>2</sub> & FUEL ECONOMY

					WLTP ECONOMY COMBINED				
FUEL TYPE	DESCRIPTION	VEHICLE LOW (G/KM)	VEHICLE HIGH (G/KM)	VEHICLE LOW (L/100KM)	VEHICLE HIGH (L/100KM)	VEHICLE LOW (MPG)	VEHICLE HIGH (MPG)		
DIESEL LIGHT									
Diesel (EU6.4)	Boxer Panel Van L2H1 335 BlueHDI 140 S&S 6-speed Manual Professional	198	216	7.5	8.2	37.7	34.4		
Diesel (EU6.4)	Boxer Panel Van L2H2 335 BlueHDI 140 S&S 6-speed Manual Professional	205	231	7.8	8.8	36.2	32.1		
Diesel (EU6.4)	Boxer Panel Van L2H2 335 BlueHDI 140 S&S EAT8 Professional	226	255	8.6	9.7	32.8	29.1		
Diesel (EU6.4)	Boxer Panel Van L3H2 335 BlueHDI 140 S&S 6-speed Manual Professional	205	231	7.8	8.8	36.2	32.1		
Diesel (EU6.4)	Boxer Panel Van L3H2 335 BlueHDI 140 S&S EAT8 Professional	226	255	8.6	9.7	32.8	29.1		
Diesel (EU6.4)	Boxer Panel Van L3H3 335 BlueHDI 140 S&S 6-speed Manual Professional	217	239	8.2	9.1	34.4	31.0		
Diesel (EU6.4)	Boxer Window Van L3H2 335 BlueHDI 140 S&S 6-speed Manual Professional	205	231	7.8	8.8	36.2	32.1		
DIESEL HEAVY									
Diesel (EU6.4)	Boxer Panel Van L3H2 435 BlueHDI 140 S&S 6-speed Manual Professional	205	231	7.8	8.8	36.2	32.1		
Diesel (EU6.4)	Boxer Panel Van L4H2 435 BlueHDI 140 S&S 6-speed Manual Professional	205	231	7.8	8.8	36.2	32.1		
Diesel (EU6.4)	Boxer Panel Van L4H3 435 BlueHDI 140 S&S 6-speed Manual Professional	217	239	8.2	9.1	34.4	31.0		
Diesel (EU6.4)	Boxer Panel Van L4H2 440 BlueHDI 180 S&S EAT8 Professional	ТВА	ТВА	ТВА	ТВА	ТВА	ТВА		
Diesel (EU6.4)	Boxer Window Van L4H2 440 BlueHDI 140 S&S 6-speed Manual Professional	ТВА	ТВА	ТВА	ТВА	ТВА	ТВА		







PANEL VAN

<

>

EQUIPMENT

OPTIONS

COLOURS, WHEELS & INTERIOR

TECHNICAL

CO₂ & FUEL ECONOMY

WEIGHTS & LOADS





#### **PEUGEOT BOXER** | WEIGHTS & LOADS

FUEL TYPE	DESCRIPTION	GROSS VEHICLE WEIGHT (GVW)	MASS IN RUNNING ORDER (MIRO)	KERB WEIGHT OR MINIMUM MASS	MAXIMUM INDICATIVE PAYLOAD	MAX PLATED FRONT AXLE	MAX PLATED REAR AXLE	GROSS TRAIN WEIGHT (GTW)
ELECTRIC			With Driver	Without Driver	Without Driver			
Electric	e-Boxer Panel Van L3H2 435 Electric 110kWh 200 Professional	3500	тва	2865	635	ТВА	тва	5900
Electric	e-Boxer Panel Van L3H2 440 Electric 110kWh 200 Professional	4000	ТВА	2865	1385	TBA	ТВА	6400
	e-Boxer Panel Van L3H2 440 Electric 110kWh 200 Professional	4000	ТВА	2865	1360	ТВА	ТВА	6400
Electric								
Electric	e-Boxer Panel Van L4H2 440 Electric 110kWh 200 Professional	4000	TBA	2910	1340	TBA	TBA	6400
Electric	e-Boxer Panel Van L4H3 440 Electric 110kWh 200 Professional	4000	TBA	2940	1310	TBA	TBA	6400
Electric	e-Boxer Window Van L4H2 440 Electric 110kWh 200 Professional	4000	TBA	2910	1340	TBA	TBA	6400
DIESEL LIGHT								
Diesel (EU6.4)	Boxer Panel Van L2H1 335 BlueHDI 140 S&S 6-speed Manual Professional	3500	ТВА	2075	1425	ТВА	ТВА	6000
Diesel (EU6.4)	Boxer Panel Van L2H2 335 BlueHDI 140 S&S 6-speed Manual Professional	3500	ТВА	2100	1400	ТВА	ТВА	6000
Diesel (EU6.4)	Boxer Panel Van L2H2 335 BlueHDI 140 S&S EAT8 Professional	3500	ТВА	2160	1340	тва	ТВА	6000
Diesel (EU6.4)	Boxer Panel Van L3H2 335 BlueHDI 140 S&S 6-speed Manual Professional	3500	ТВА	2150	1350	тва	ТВА	6000
Diesel (EU6.4)	Boxer Panel Van L3H2 335 BlueHDI 140 S&S EAT8 Professional	3500	ТВА	2210	1290	тва	ТВА	6000
Diesel (EU6.4)	Boxer Panel Van L3H3 335 BlueHDI 140 S&S 6-speed Manual Professional	3500	ТВА	2175	1325	тва	ТВА	6000
Diesel (EU6.4)	Boxer Window Van L3H2 335 BlueHDI 140 S&S 6-speed Manual Professional	3500	ТВА	2150	1350	тва	ТВА	6000
DIESEL HEAVY								
Diesel (EU6.4)	Boxer Panel Van L3H2 435 BlueHDI 140 S&S 6-speed Manual Professional	3500	ТВА	2190	1310	ТВА	ТВА	6500
Diesel (EU6.4)	Boxer Panel Van L4H2 435 BlueHDI 140 S&S 6-speed Manual Professional	3500	ТВА	2235	1265	ТВА	ТВА	6500
Diesel (EU6.4)	Boxer Panel Van L4H3 435 BlueHDI 140 S&S 6-speed Manual Professional	3500	ТВА	2265	1235	ТВА	ТВА	6500
Diesel (EU6.4)	Boxer Panel Van L4H2 440 BlueHDI 180 S&S EAT8 Professional	4000	ТВА	2295	1955	ТВА	ТВА	6250
Diesel (EU6.4)	Boxer Window Van L4H2 440 BlueHDI 140 S&S 6-speed Manual Professional	4000	ТВА	2275	1975	ТВА	ТВА	6250

EQUIPMENT

OPTIONS

COLOURS, WHEELS & INTERIOR EXTERIOR

DIMENSIONS





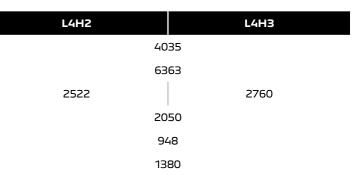
DIMENSIONS - MM; VOLUME - M3	L2H1	L2H2	L3H2	L3H3	
Wheelbase	3450	3450	4035		
Length	5413	5413	5998		
Height	2254	2522	2522 2760		
Width (excl. door mirrors)	2050	2050	2050		
Front overhang	948	948	948		
Rear overhang	1015	1015	1015		

All information and prices correct at time of publication, but are subject to change at any time without prior notice certified CO2 emission output. WLTP figures shown are for comparison purposes and should only be (which may occur as a result of matters including, but not limited to, any changes in legislation and/or any changes by the government). Please see our Prices and Specifications brochures or contact your local Peugeot Retailership for the most up-to-date prices and specification details for all models. CO2 figures above are for a standard vehicle without any additional optional equipment. The addition of optional extras could increase the

compared to the fuel consumption and CO2 values of other vans tested to the same technical standard. The fuel consumption achieved, and CO2 produced, in real world conditions will depend upon a number of factors including, but not limited to: the accessories fitted (pre and post registration); variations in weather; driving styles and vehicle load. The WLTP (Worldwide Harmonised Light Vehicles Test Procedure) is

used to measure fuel consumption and CO2 figures. † All Manufacturer's Recommended Basic Prices are exclusive of V.A.T., Delivery to Retailer and Number Plates, Government First Registration Fee and Vehicle Excise Duty. ^ The Government PiVG is worked out at 35% of the Base Vehicle Price (incl. VAT) and including any discounts applied up to a maximum of £5,000.

	PANEL VAN	PRICES	EQUIPMENT	OPTIONS		TECHNICAL		WEIGH LOAI
--	-----------	--------	-----------	---------	--	-----------	--	---------------











DIMENSIONS - MM; VOLUME - M3	L2H1	L2H2	L3H2	L3H3	L4H2	L4H3
Volume (m3)	10	11.5	13	15	15	17
Load length at floor	3120	3120	37	05	40	070
Load length at mid-height with bulkhead	2914	2914	3555		3555 3920	
Load width (maximum)	1870	1870	1870		1870 1870	
Load width between wheel arches	1422	1422	1422		1422	
Load height (maximum)	1662	1932	1932	2172	1932	2172
Side door width	1250	1250	1250		1250	
Side door height	1485	1755	1755		1755	
Rear doors width	1562	1562	1562		15	62
Rear doors height	1520	1790	1790	2030	1790	2030
Load sill height	535-565	535-565	535	-565	535	-565

All information and prices correct at time of publication, but are subject to change at any time without prior notice certified CO2 emission output. WLTP figures shown are for comparison purposes and should only be (which may occur as a result of matters including, but not limited to, any changes in legislation and/or any changes by the government). Please see our Prices and Specifications brochures or contact your local Peugeot Retailership for the most up-to-date prices and specification details for all models. CO2 figures above are for a standard vehicle without any additional optional equipment. The addition of optional extras could increase the

compared to the fuel consumption and CO2 values of other vans tested to the same technical standard. The fuel consumption achieved, and CO2 produced, in real world conditions will depend upon a number of factors including, but not limited to: the accessories fitted (pre and post registration); variations in weather; driving styles and vehicle load. The WLTP (Worldwide Harmonised Light Vehicles Test Procedure) is

used to measure fuel consumption and CO2 figures. † All Manufacturer's Recommended Basic Prices are exclusive of V.A.T., Delivery to Retailer and Number Plates, Government First Registration Fee and Vehicle Excise Duty. ^ The Government PiVG is worked out at 35% of the Base Vehicle Price (incl. VAT) and including any discounts applied up to a maximum of £5,000.

PANEL VAN	PRICES	EQUIPMENT	OPTIONS	COLOURS, WHEELS & INTERIOR	TECHNICAL	CO₂ & FUEL ECONOMY	WEIGH1 LOAD
-----------	--------	-----------	---------	-------------------------------	-----------	-----------------------	----------------

FIND A RETAILER 💡

SHOWROOM







#### **PEUGEOT BOXER** | EXPLORE THE RANGE



# PEUGEOT BOXER

# DOWNLOAD PDF VERSION Ł

Join us:



All information and prices correct at time of publication, but are subject to change at any time without prior notice (which may occur as a result of matters including, but not limited to, any changes in legislation and/or any changes by the government). It is our policy to continually improve our vehicles in every way. To avoid any misunderstandings you are advised to check with your PEUGEOT Retailer the prices, specification (including colour), equipment, accessories and equipment relating to any PEUGEOT vehicle and the exact cost and availability prior to ordering. Where a feature is described as an option in this publication it should be assumed that it is at extra cost unless specifically stated otherwise. Issued by Sales and Marketing, PEUGEOT Motor Company PLC, Pinley House, Sunbeam Way, Coventry CV3 1ND.



PANEL VAN

< >

PRICES

EQUIPMENT

OPTIONS

WHEELS & INTÉRIOR



# **CHARTERSPEUGEOT.COM**













# Learn more Book a Test Drive Apply for Finance